

Opinion Poll Report April 2023





Methodology and Weighting

- RED C interviewed a random sample of 1,016 adults aged 18+ online between Friday 21st and Wednesday 26th April 2023.
- An online approach was used, among our bespoke online panel RED C Live.
- Interviews are conducted across the country and the results weighted to the profile of all adults.
- Panellists were chosen at random to complete the poll, with quotas set and weights allocated on age, gender, class, region, education level & working status to ensure a nationally representative sample.
- A further past vote quota and weight is included that looks at how people on our panel voted at the last election (gathered at the time) and controls this to ensure it matches the actual results.
- Vote intention data is also weighted to take account of claimed likely turnout on the day of an election.
- In all respects the poll was completed to the opinion polling guidelines set out by both ESOMAR and AIMRO.

REDCLIVE

Sample is drawn by RED C's own online panel, RED C Live, that consists of **over 40,000 participants**, recruited from online and offline means.

RED C are proud to have such a high quality resource in the market place

- ✓ Unlike most generic panels, our panellists are given fair reward for their time helping to ensure the highest levels of engagement and quality of response across our surveys.
- The RED C Live panel is fully owned by RED C. This ensures that panel members are not over-interviewed, enabling us to provide the highest quality standards to our clients.
- RED C uses a number of quota controls outside of age, gender and class, to ensure accuracy including past vote behaviour, working status, & education.

The highest online research quality standards in the industry



Pre-Screening All respondents are pre-screened and invited to take part in the survey based on the information held on them in the panel.

Invites

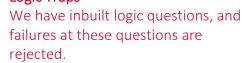


Panellists are recruited for surveys a maximum of 3 times per month for ad hoc projects and once every 3 months for tracker surveys.

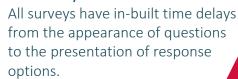


We pay respondents €1 for every 5 minutes of survey completion, much higher than the market rate

Logic Traps



Time Delays



The move to online polling

Testing during Election 2020 shows accuracy

RED C were delighted with the accuracy of our polling for the Business Post at the recent General Election 2020. The accuracy of our polls underlines the quality of our offering.

During the campaign we conducted 4 polls in total, two that were run on our telephone omnibus and published in the Business Post on the 26th January and the 2nd February, while we also conducted <u>two further polls online</u> using our RED Line omnibus service.

The online polls were run in order to for us to test how accurately we could predict the result of the Election using an online approach, which is very commonly used in other countries such as the UK.

The results of these online polling tests were also highly successful, with an average error of 0.80%, at a similar level to the exit poll which had 5000 interviews conducted on the day.

These results back up the quality credentials both of the RED C Live online panel generally, and also of the RED C sampling and quality control team tasked with ensuring we reach a representative sample through that panel.

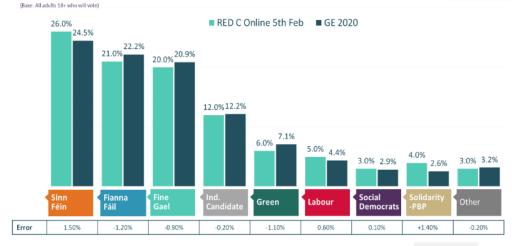
It has proved that we can, with our expert knowledge of the political landscape in Ireland and our strict quality controls, utilise a more cost effective and flexible online approach for polling moving forward.

Based on the success of these tests we have moved our regular tracking polls to a more cost effective online approach each month to measure trends in voters support for parties, with possible supplementary telephone polls where required.

Final Online Poll Test During GE 2020

First Preference Vote Intention – RED C 5th Feb vs. Result





Average Erro 0.80%

REDCLIVE

01

Vote Intention @ General Election

First preference vote intention – 30th April 2023

REDC

With change vs. last poll – March 2023



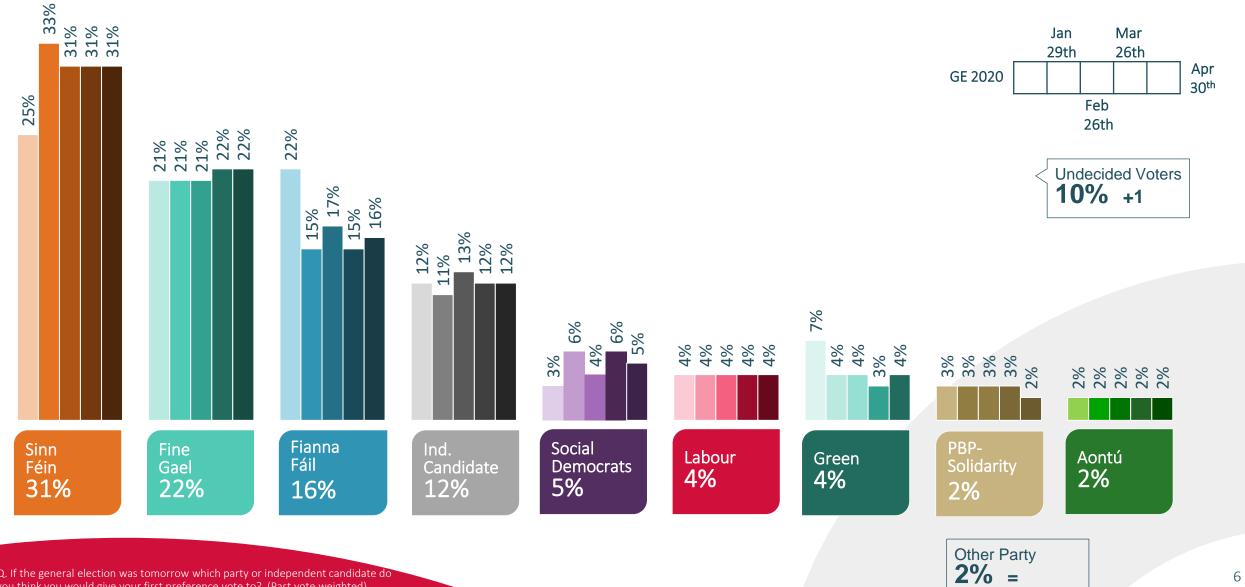
Q. If the general election was tomorrow which party or independent candidate do you think you would give your first preference vote to? (Past vote weighted)

(Base: All adults 18+ who will vote)

First preference vote intention

Shown over time and vs. last General Election Results





Q. If the general election was tomorrow which party or independent candidate do you think you would give your first preference vote to? (Past vote weighted) (Base: All adults 18+ who will vote)

Core vote intention to Turnout weighted data process

lindesided/Ne

T....

ما بد : . .

20th April 2022

30 th April 2023	Core data	Core data with prompt for most likely party ⁽¹⁾	Undecided/ Non Voters Removed	Turnout Weighted ⁽³⁾	
Sinn Féin	26%	27%	32%	31%	N
Fine Gael	17%	18%	21%	22%	1
Fianna Fáil	12%	13%	15%	16%	
An Independent Candidate	9%	10%	12%	12%	
Social Democrats	4%	4%	5%	5%	2.
Labour Party	3%	4%	4%	4%	
Green Party	4%	4%	4%	4%	3.
People Before Profit-Solidarity	2%	2%	3%	2%	
Aontú	2%	2%	2%	2%	
Other Party	1%	2%	2%	2%	
Would not vote	4%	4%			
Undecided/Refused	16%	10%			

Notes

For those that initially suggest they are undecided, we prompt with an extra question to ask which party they are most likely to vote for at this moment in time.

REDC

- . After this prompt we remove those that still say they are undecided, or would not vote, and re-proportion on those expressing a preference.
- Turnout weighting is added based on a algorithm that combines data on how likely someone is to say they plan to vote at the next GE on a 10 point scale, and whether they actually voted at the last election (if they were eligible to do so).

First preference vote intention x demographics



Note: Results on sub sample of the population are based on a much smaller sample size per group, and as such have a much higher margin of error. The results should therefore be treated with caution

30 th April 2023		Gen		Gender Age		Social Class		Region				
	Total	Male	Female	18-34	35-54	55+	ABC1	C2DE	Dublin	Rest of Leinster	Munster	Conn/ Ulster
Sinn Féin	31%	31%	31%	33%	38%	22%	22%	42%	31%	34%	27%	33%
Fine Gael	22%	21%	23%	13%	17%	32%	25%	16%	23%	23%	21%	19%
Fianna Fáil	16%	17%	14%	16%	11%	20%	17%	13%	14%	16%	17%	17%
An Independent Candidate	12%	11%	13%	11%	15%	10%	10%	14%	6%	12%	15%	17%
Social Democrats	5%	4%	6%	8%	6%	2%	8%	2%	8%	4%	4%	2%
Labour Party	4%	3%	4%	3%	2%	5%	3%	4%	4%	5%	3%	1%
Green Party	4%	5%	4%	8%	3%	4%	7%	3%	7%	3%	3%	4%
People Before Profit-Solidarity (including Rise)	2%	1%	3%	5%	2%	1%	3%	3%	4%	1%	3%	0
Aontú	2%	3%	1%	1%	3%	2%	2%	2%	1%	1%	3%	3%

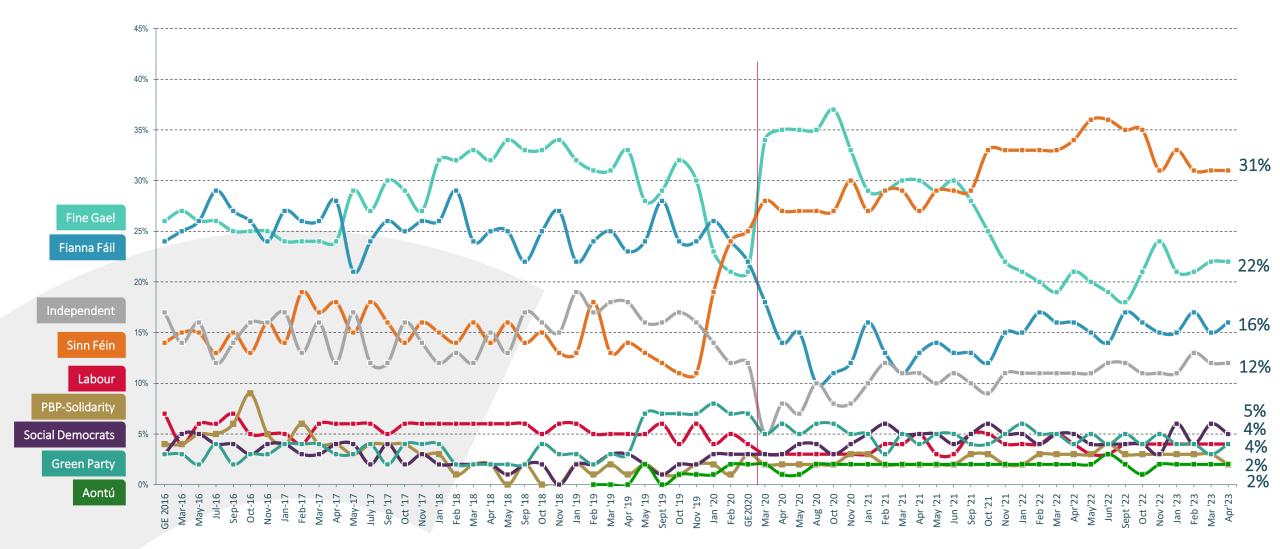
Not Showing Other Party: 2-4%

(Base: All adults 18+ who will vote)

Q. If the general election was tomorrow which party or independent candidate do you think you would give your first preference vote to? (Past vote weighted)

First preference vote intention – since GE 2016





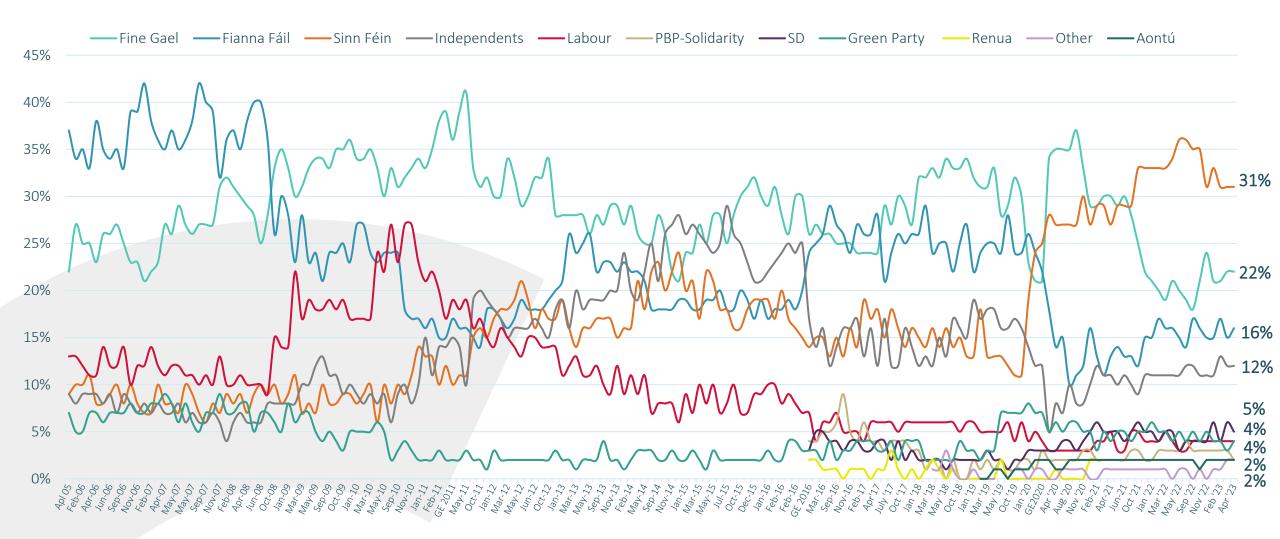
Q. If the general election was tomorrow which party or independent candidate do you think you would give your first preference vote to? (Past vote weighted)

(Base: All adults 18+ who will vote)

First preference vote intention – 2005 to 2023



Note; From GE 2016 Onwards, 'Independents/Others' split out to show PBP-Solidarity, Social Democrats, Aontú, Renua separately



Q. If the general election was tomorrow which party or independent candidate do you think you would give your first preference vote to? (Past vote weighted)

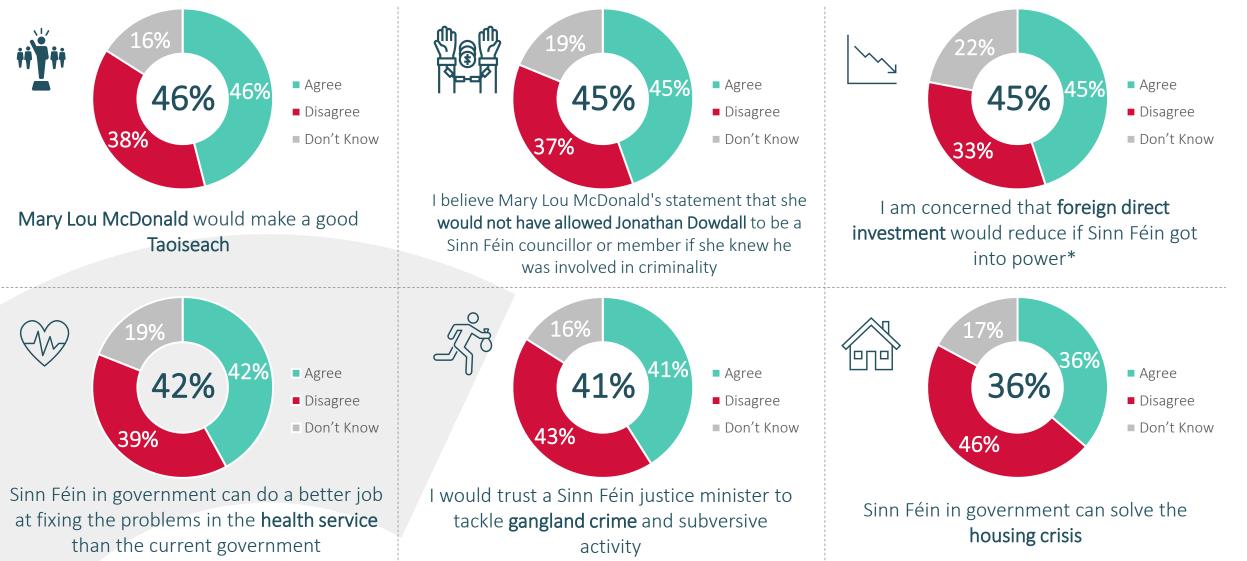
(Base: All adults 18+ who will vote)

02

Attitudes around a potential Sinn Féin led government

Attitudes around Sinn Féin in government - Summary

REDC



(Base: All adults 18+)

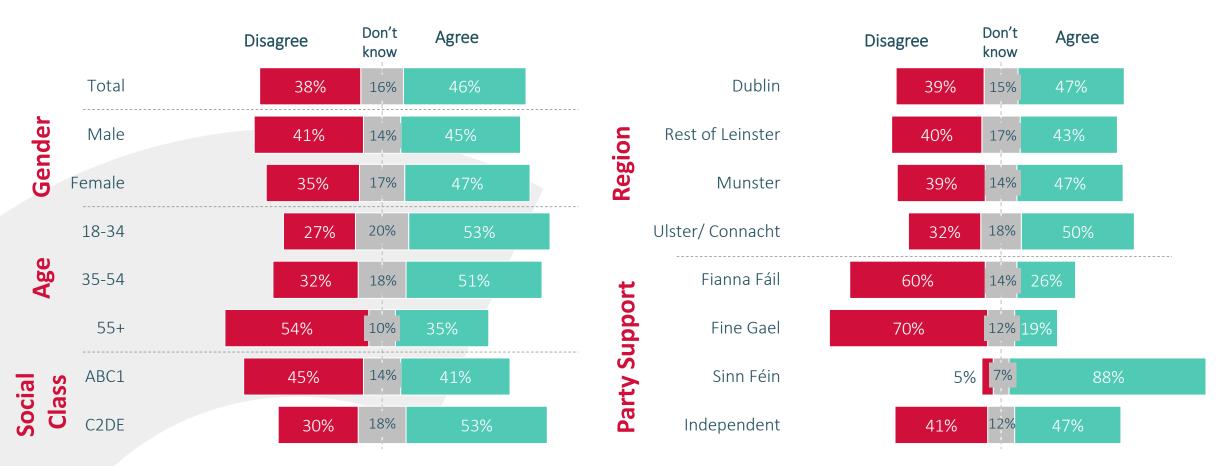
A number of polls suggest that Sinn Féin is the most supported party in Ireland, and in good position to become part of the next Government of Ireland. Please select the extent to which you agree or disagree with the following statements that others have made about Sinn Féin being in the government of Ireland

*Note: explanation provided to respondents (foreign direct investment is when companies from outside of Ireland invest in businesses here, and pay taxes here in Ireland)

Almost half believe McDonald would be a good Taoiseach

McDonald's favourability in this regard is higher among under 54s and lower social grades

May Lou McDonald would make a good Taoiseach



(Base: All adults 18+)

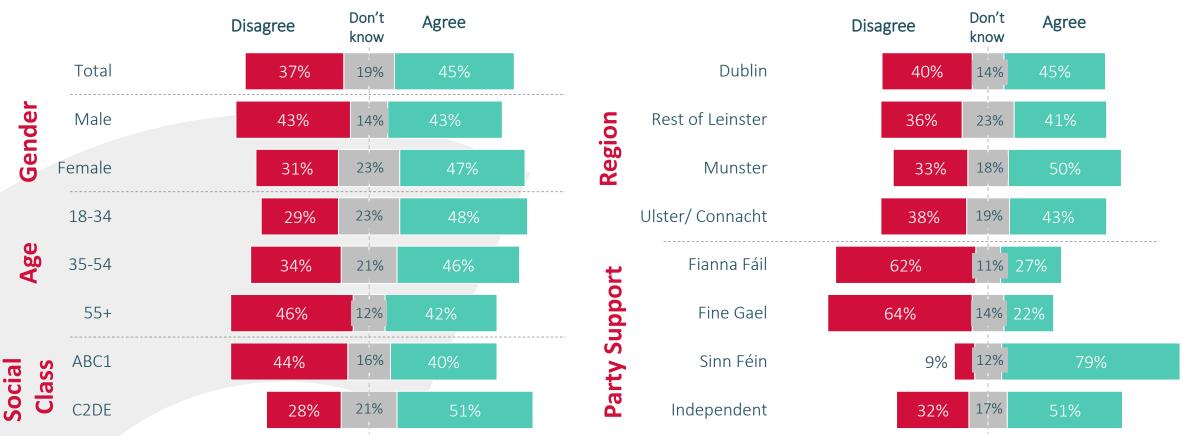
A number of polls suggest that Sinn Féin is the most supported party in Ireland, and in good position to become part of the next Government of Ireland. Please select the extent to which you agree or disagree with the following statements that others have made about Sinn Féin being in the government of Ireland: Mary Lou McDonald would make a good Taoiseach

REDC

Almost half of voters trust McDonald in relation to Dowdall **REDC**

4 in 5 Sinn Féin voters trust McDonald while just over 1 in 5 Fine Gael voters do. Trust is also higher among younger cohorts and lower social grades.

Level of trust that McDonald didn't know Dowdall was involved in criminality



(Base: All adults 18+)

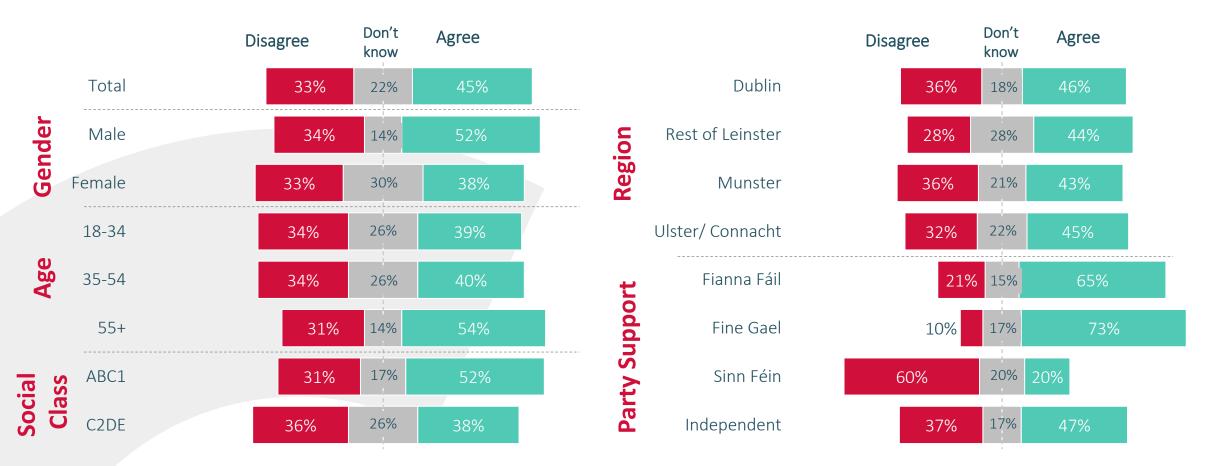
A number of polls suggest that Sinn Féin is the most supported party in Ireland, and in good position to become part of the next Government of Ireland. Please select the extent to which you agree or disagree with the following statements that others have made about Sinn Féin being in the government of Ireland: I believe Mary Lou McDonald's statement that she would not have allowed Jonathan Dowdall to be a Sinn Féin councillor or member is she knew he was involved in criminality

45% concerned about FDI reducing with Sinn Féin in power



Men, over 55s, higher social grades and government voters are particularly likely to be concerned

I am concerned that FDI would reduce if Sinn Féin got into power



(Base: All adults 18+)

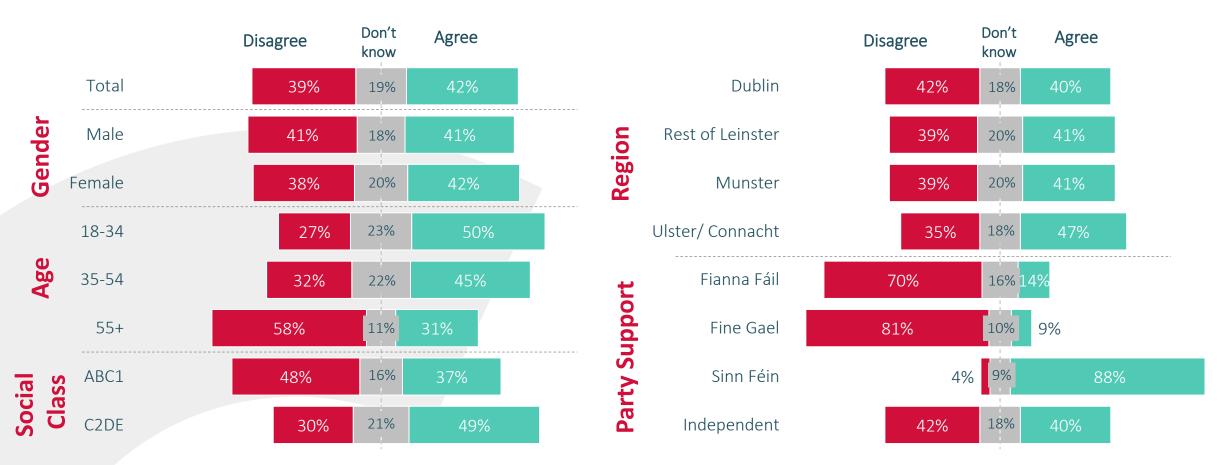
A number of polls suggest that Sinn Féin is the most supported party in Ireland, and in good position to become part of the next Government of Ireland. Please select the extent to which you agree or disagree with the following statements that others have made about Sinn Féin being in the government of Ireland: I am concerned that foreign direct investment would reduce if Sinn Féin got into power

2 in 5 think Sinn Féin would be better able to fix health



A similar level agree Sinn Féin would be better able to fix problems in health than the government as disagree. Agreement is higher among younger cohorts and lower social grades.

Sinn Féin's ability to do a better job at fixing problems in the health service

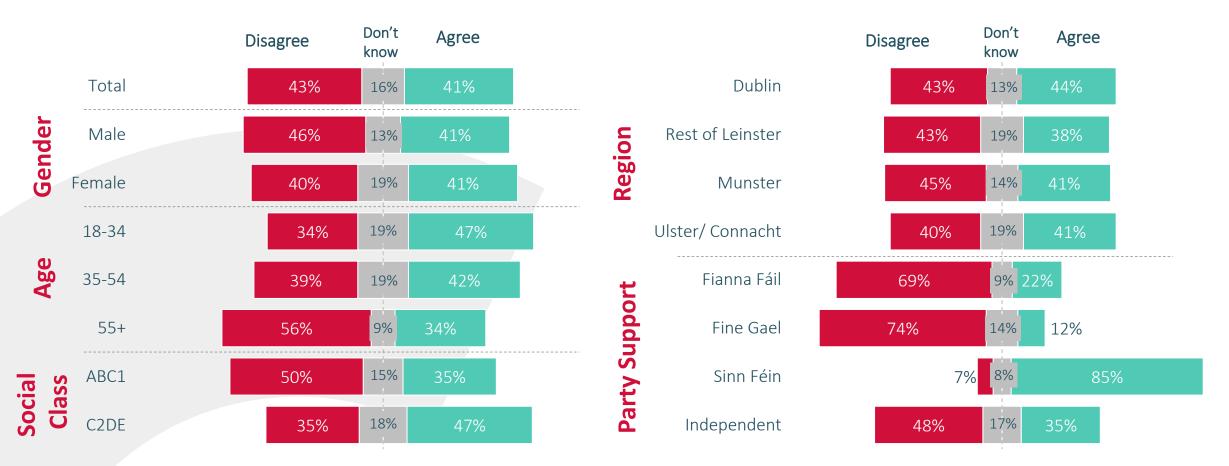


(Base: All adults 18+)

A number of polls suggest that Sinn Féin is the most supported party in Ireland, and in good position to become part of the next Government of Ireland. Please select the extent to which you agree or disagree with the following statements that others have made about Sinn Féin being in the government of Ireland: Sinn Féin in government can do a better job at fixing the problems in the health service than the current government

Uncertainty on whether Sinn Féin can be trusted on crime

Level of trust in Sinn Féin to tackle gangland crime



(Base: All adults 18+)

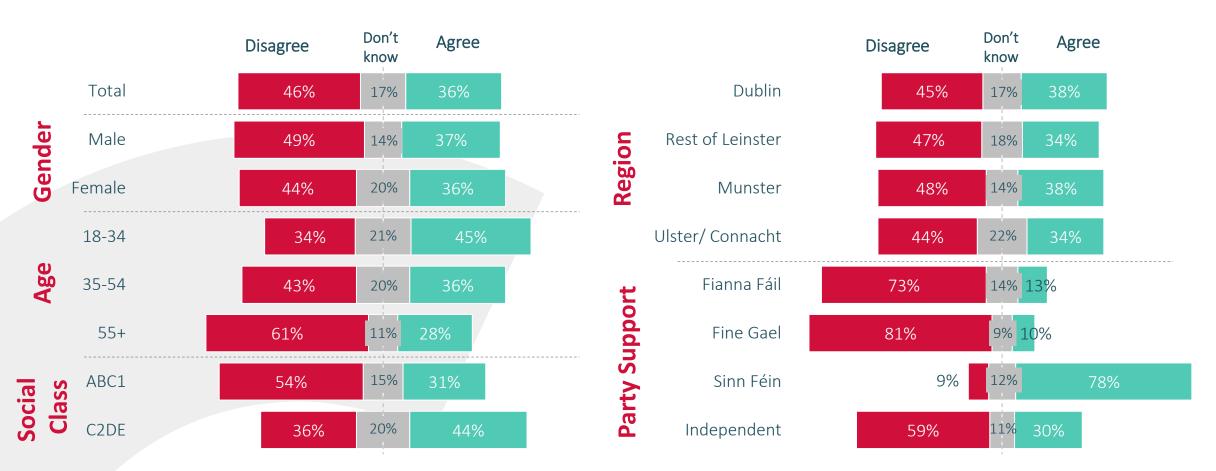
A number of polls suggest that Sinn Féin is the most supported party in Ireland, and in good position to become part of the next Government of Ireland. Please select the extent to which you agree or disagree with the following statements that others have made about Sinn Féin being in the government of Ireland: I would trust a Sinn Féin justice minister to tackle gangland crime and subversive activity

REDC

Only a third believe Sinn Féin can solve the housing crisis

REDC

Sinn Féin's ability to solve housing crisis



(Base: All adults 18+)

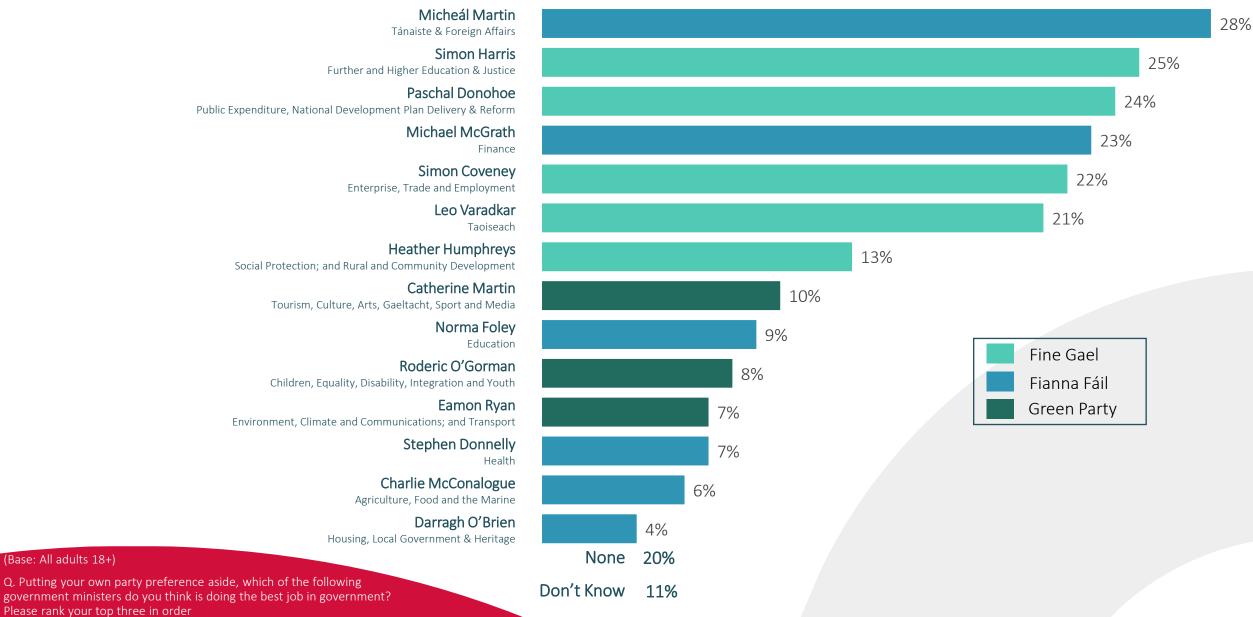
A number of polls suggest that Sinn Féin is the most supported party in Ireland, and in good position to become part of the next Government of Ireland. Please select the extent to which you agree or disagree with the following statements that others have made about Sinn Féin being in the government of Ireland: **Sinn Féin in government can solve the housing crisis**

Favourability ratings of government ministers

Job Performance of Ministers –NET: Top Three

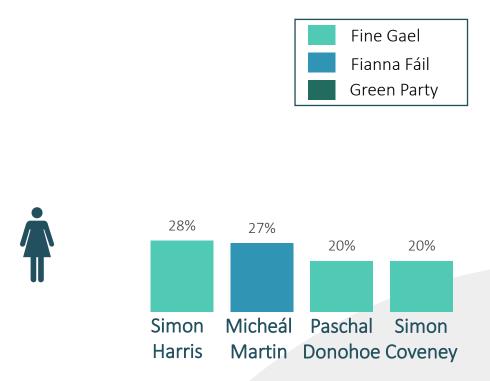
(Base: All adults 18+)

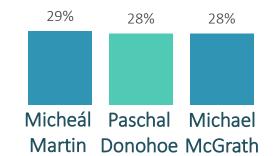
The below chart shows the % of people who believe this minister is within the top three performers in their ro Ranked Top 3



Government minister favourability x Gender

The below charts shows the % of people who believe this minister is within the top three performers in REP.





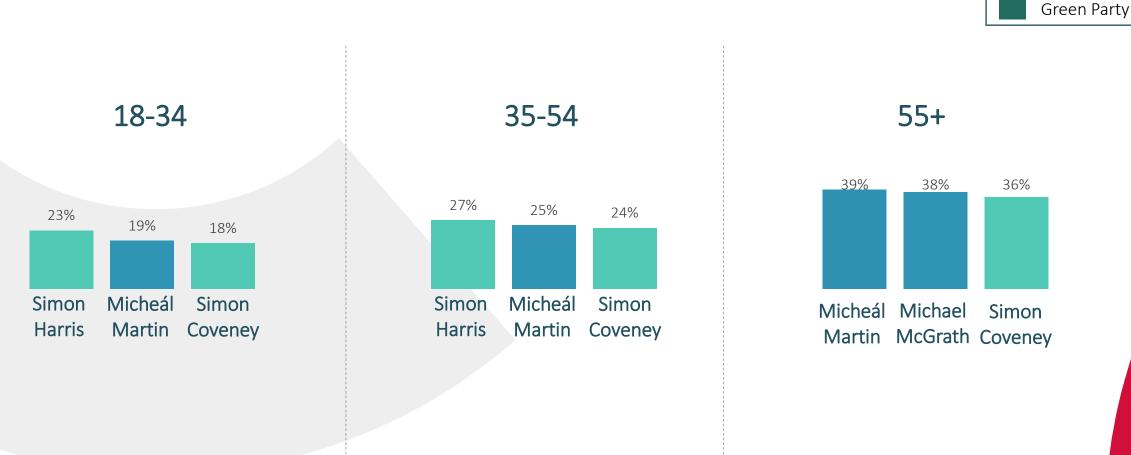
Government minister favourability x Age



Fine Gael

Fianna Fáil

The below charts shows the % of people who believe this minister is within the top three performers in their role.



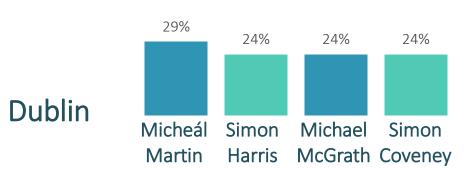
Note: Showing NET 1st to 3rd rating

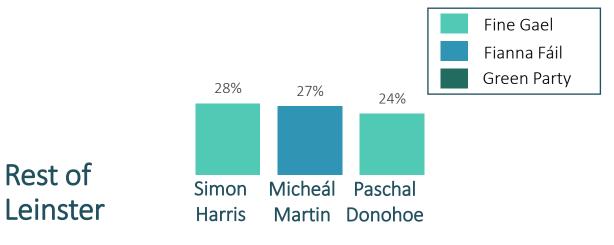
(Base: All adults 18+)

Q. Putting your own party preference aside, which of the following government ministers do you think is doing the best job in government? Please rank your top three in order

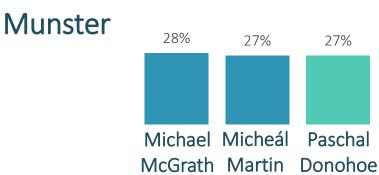
Government minister favourability x Region

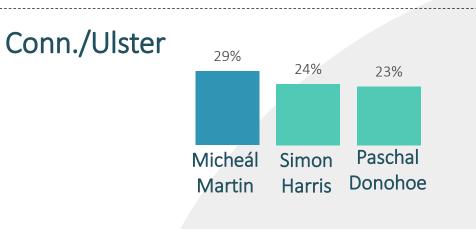
The below charts shows the % of people who believe this minister is within the top three performers in the top.





Region

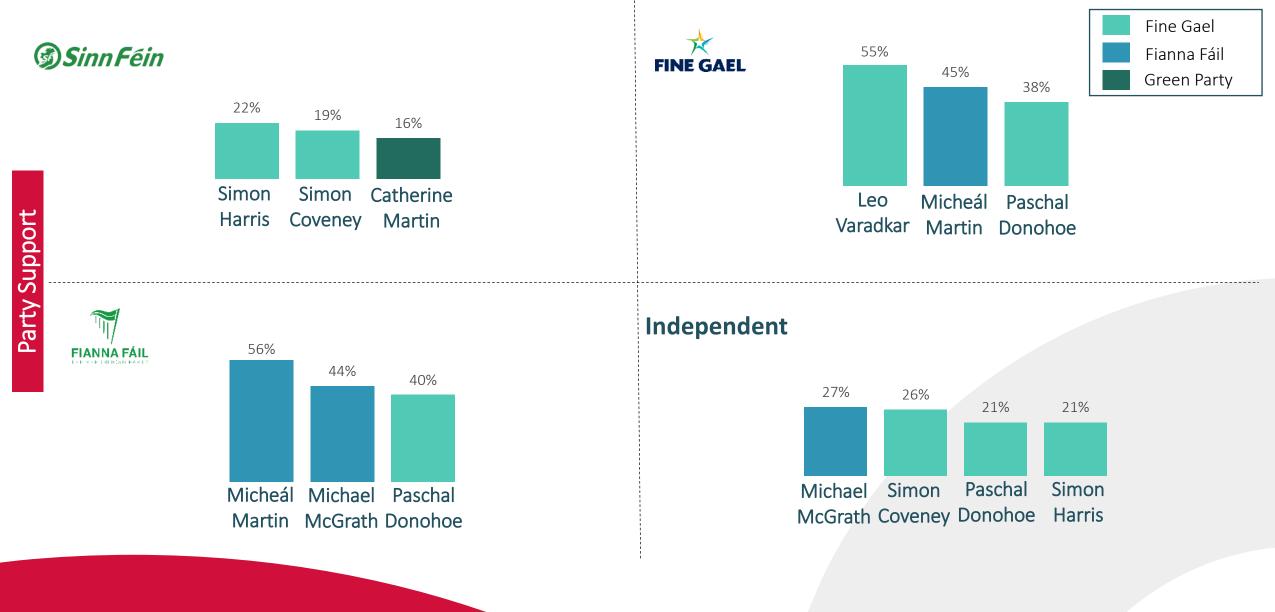




Government minister favourability x Party Preference



The below charts shows the % of people who believe this minister is within the top three performers in their role.



About RED C

RED C are premier providers of research-based consultancy REDC



RED C Ireland

Our founding agency is the largest independent market research agency in the Republic of Ireland with a staff of close to 50

RED C UK

Our fast-growing UK agency Directors all have over 20 years experience in research across multiple markets

(Worldwide Independent Network of Market Research)

Partner agencies in 41 markets across the globe help us design international projects with local market insights We help brands grow by clearly understanding human needs and behaviour

RESEARCH EVALUATION DIRECTION **CLARITY**

Understanding
BehaviourBu
BrWe measure behaviour,
needs, and attitudes toWe know
brands, the standard stan

We measure behaviour, needs, and attitudes to better understand opportunities and target the market



Building Brands

We know how to build brands, through mental availability, distinctiveness, emotional connections and differentiation.

Improving Experiences

We map customer journeys, understand pain points, and monitor moments of truth to help you delight and retain customers.

Underpinned by understanding of real human behaviour, and using a set of specially designed products



System 1



RED Star

In markets across the world



Using a variety of techniques to uncover & understand





RESEARCH EVALUATION DIRECTION CLARITY

See More, Clearly

