

Opinion Poll Report January 2023

JN. 634523



Methodology and Weighting

- RED C interviewed a random sample of 1004 adults aged 18+ online between Friday 20th and Wednesday 25th January 2023.
- An online approach was used, among our bespoke online panel RED C Live.
- Interviews are conducted across the country and the results weighted to the profile of all adults.
- Panellists were chosen at random to complete the poll, with quotas set and weights allocated on age, gender, class, region, education level & working status to ensure a nationally representative sample.
- A further past vote quota and weight is included that looks at how people on our panel voted at the last election (gathered at the time) and controls this to ensure it matches the actual results.
- Vote intention data is also weighted to take account of claimed likely turnout on the day of an election.
- In all respects the poll was completed to the opinion polling guidelines set out by both ESOMAR and AIMRO.

REDCLIVE

Sample is drawn by RED C's own online panel, RED C Live, that consists of **over 40,000 participants**, recruited from online and offline means.

RED C are proud to have such a high quality resource in the market place

- Unlike most generic panels, our panellists are given fair reward for their time helping to ensure the highest levels of engagement and quality of response across our surveys.
- The RED C Live panel is fully owned by RED C. This ensures that panel members are not over-interviewed, enabling us to provide the highest quality standards to our clients.
- RED C uses a number of quota controls outside of age, gender and class, to ensure accuracy – including past vote behaviour, working status, & education.

The highest online research quality standards in the industry



Pre-Screening All respondents are pre-screened and invited to take part in the survey based on the information held on them in the panel.

Invites



Panellists are recruited for surveys a maximum of 3 times per month for ad hoc projects and once every 3 months for tracker surveys.



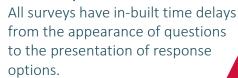
We pay respondents €1 for every 5 minutes of survey completion, much higher than the market rate

Logic Traps



We have inbuilt logic questions, and failures at these questions are rejected.

Time Delays



The move to online polling

Testing during Election 2020 shows accuracy

RED C were delighted with the accuracy of our polling for the Business Post at the recent General Election 2020. The accuracy of our polls underlines the quality of our offering.

During the campaign we conducted 4 polls in total, two that were run on our telephone omnibus and published in the Business Post on the 26th January and the 2nd February, while we also conducted <u>two further polls online</u> using our RED Line omnibus service.

The online polls were run in order to for us to test how accurately we could predict the result of the Election using an online approach, which is very commonly used in other countries such as the UK.

The results of these online polling tests were also highly successful, with an average error of 0.80%, at a similar level to the exit poll which had 5000 interviews conducted on the day.

These results back up the quality credentials both of the RED C Live online panel generally, and also of the RED C sampling and quality control team tasked with ensuring we reach a representative sample through that panel.

It has proved that we can, with our expert knowledge of the political landscape in Ireland and our strict quality controls, utilise a more cost effective and flexible online approach for polling moving forward.

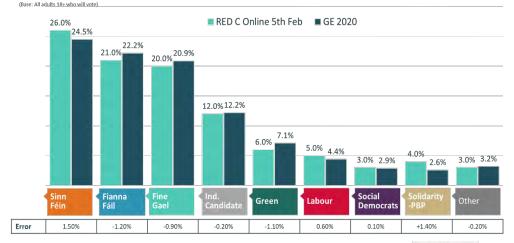
Based on the success of these tests we have moved our regular tracking polls to a more cost effective online approach each month to measure trends in voters support for parties, with possible supplementary telephone polls where required.

Final Online Poll Test During GE 2020

First Preference Vote Intention – RED C 5th Feb vs. Result If the general election was tomorrow which party or independent candidate do you think you would give your first preference vote to? (Past vote weighted)



REDC



Average Error 0.80%

REDCLIVE

01

Vote Intention @ General Election

First preference vote intention – 29th January 2023

With change vs. last poll – November 2022



Q. If the general election was tomorrow which party or independent candidate do you think you would give your first preference vote to? (Past vote weighted)

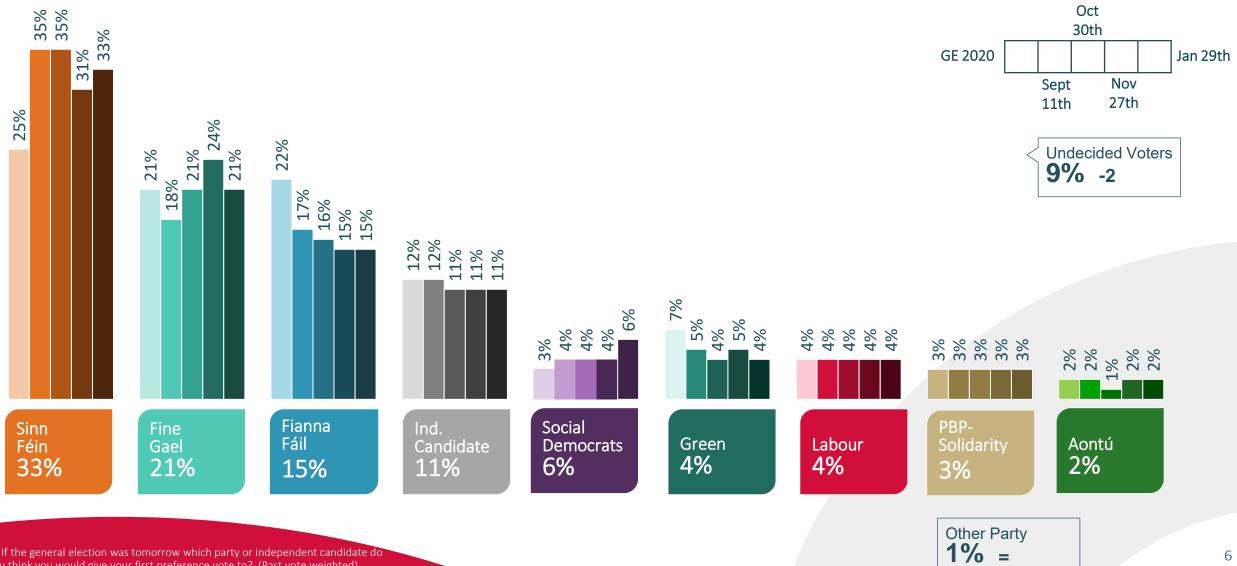
(Base: All adults 18+ who will vote)



First preference vote intention

Shown over time and vs. last General Election Results





Q. If the general election was tomorrow which party or independent candidate do you think you would give your first preference vote to? (Past vote weighted) (Base: All adults 18+ who will vote)

Core vote intention to Turnout weighted data process

29th Janu

uary 2023	Core data	Core data with prompt for most likely party ⁽¹⁾	Undecided/ Non Voters Removed	Turnout Weighted ⁽³⁾	
Sinn Féin	27%	29%	34%	33%	
Fine Gael	16%	17%	20%	21%	
Fianna Fáil	12%	12%	14%	15%	
An Independent Candidate	8%	9%	11%	11%	
Social Democrats	5%	5%	6%	6%	
Green Party	4%	4%	5%	4%	
Labour Party	3%	3%	4%	4%	
People Before Profit-Solidarity	2%	2%	3%	3%	
Aontú	2%	2%	2%	2%	
Other Party	1%	1%	1%	1%	

5%

11%

Would not vote

Undecided/Refused

4%

16%

For those that initially suggest they are undecided, we prompt with an extra question to ask which party they are most likely to vote for at this moment in time.

REDC

- After this prompt we remove those that still say they are undecided, or would not vote, and re-proportion on those expressing a preference.
- Turnout weighting is added based on a algorithm that combines data on how likely someone is to say they plan to vote at the next GE on a 10 point scale, and whether they actually voted at the last election (if they were eligible to do so).

First preference vote intention x demographics



Note: Results on sub sample of the population are based on a much smaller sample size per group, and as such have a much higher margin of error. The results should therefore be treated with caution

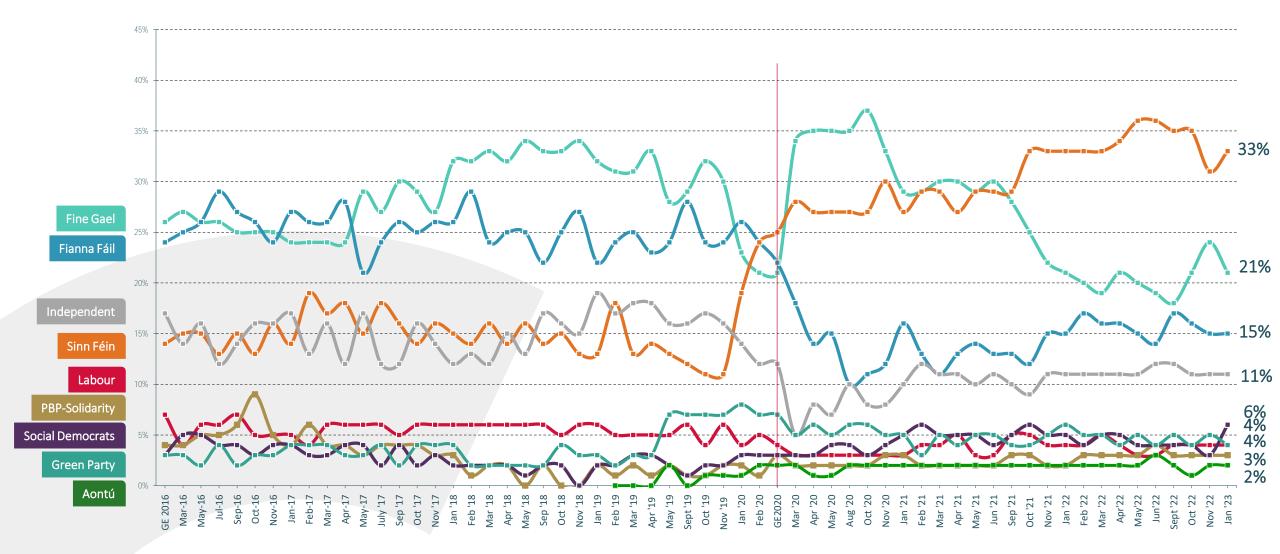
29 th January 2023		Gender Age			Social Class		Region					
	Total	Male	Female	18-34	35-54	55+	ABC1	C2DE	Dublin	Rest of Leinster	Munster	Conn/ Ulster
Sinn Féin	33%	33%	33%	38%	36%	27%	23%	45%	28%	40%	30%	37%
Fine Gael	21%	24%	19%	16%	15%	31%	21%	18%	22%	19%	18%	26%
Fianna Fáil	15%	15%	15%	13%	16%	15%	19%	11%	10%	16%	20%	12%
Independent	11%	8%	13%	7%	15%	9%	9%	12%	4%	9%	16%	16%
Social Democrats	6%	6%	6%	9%	6%	4%	9%	3%	11%	4%	4%	4%
Green Party	4%	5%	4%	6%	2%	5%	7%	2%	7%	2%	4%	2%
Labour Party	4%	4%	4%	3%	5%	4%	4%	4%	5%	6%	3%	1%
People Before Profit - Solidarity	3%	3%	2%	5%	2%	2%	4%	2%	6%	1%	2%	1%
Aontú	2%	1%	4%	2%	2%	3%	3%	2%	3%	2%	2%	1%

Not Showing Other Party: 1%

(Base: All adults 18+ who will vote)

Q. If the general election was tomorrow which party or independent candidate do you think you would give your first preference vote to? (Past vote weighted)

First preference vote intention – since GE 2016



Q. If the general election was tomorrow which party or independent candidate do you think you would give your first preference vote to? (Past vote weighted)

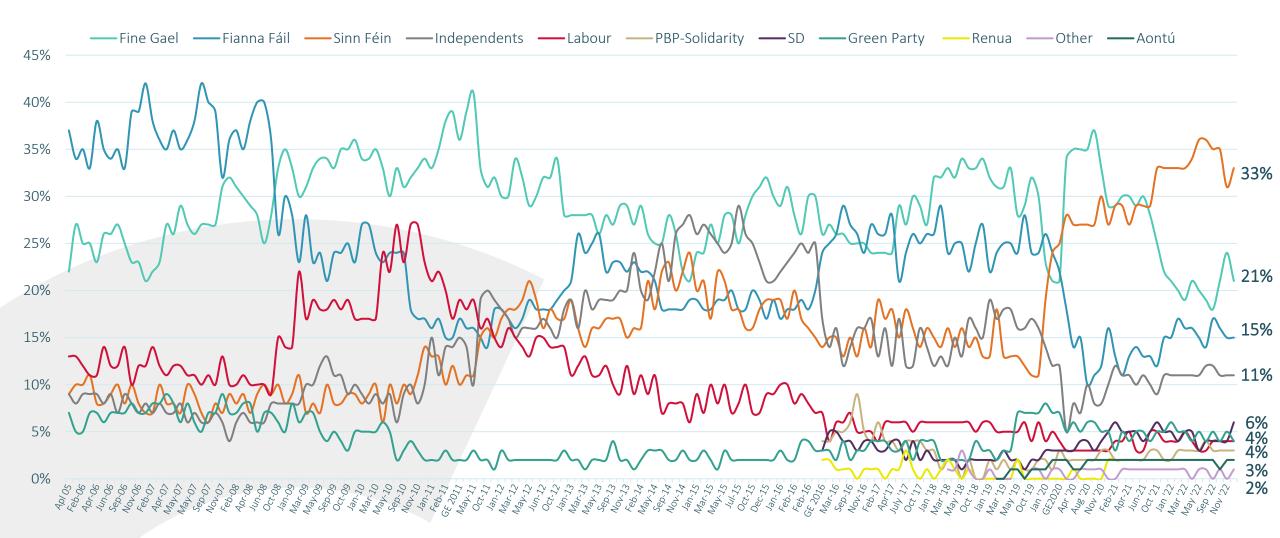
(Base: All adults 18+ who will vote)

REDC

First preference vote intention – 2005 to 2022



Note; From GE 2016 Onwards, 'Independents/Others' split out to show PBP-Solidarity, Social Democrats, Aontú, Renua separately



Q. If the general election was tomorrow which party or independent candidate do you think you would give your first preference vote to? (Past vote weighted)

(Base: All adults 18+ who will vote)

Voter Attitudes

Attitudes around cost-of-living and housing - % Agree





The **energy subsidy scheme** for businesses should be extended

The temporary **ban on** evictions of tenants from their homes should be extended The lower rate of VAT of 9% for hotels and restaurants should be extended

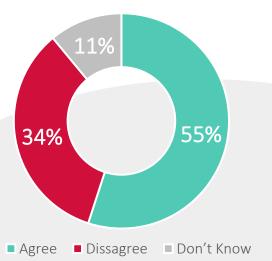
I would support the government using **new powers** to install modular homes **for people on housing waiting lists**, without planning permission, in my area

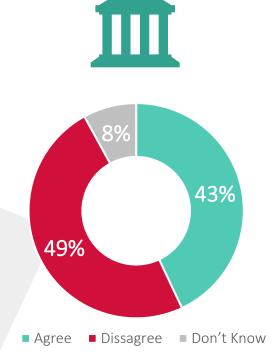
(Base: All adults 18+)

Attitudes around refugee crisis - % Agree



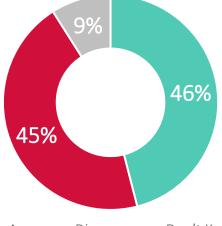






Irish people welcome refugees on the whole, it's just far-right activists opposing this The government is doing a good job at dealing with the Ukrainian refugee crisis





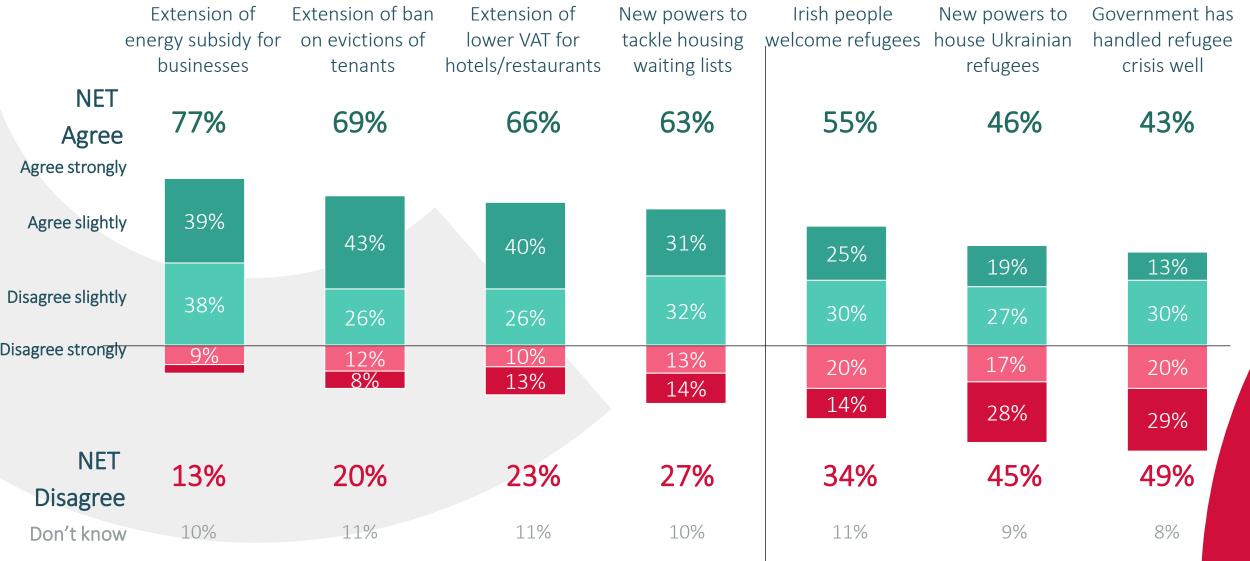
■ Agree ■ Dissagree ■ Don't Know

I would support the government using **new powers** to install modular homes **for Ukrainian refugees**, without planning permission, in my area

(Base: All adults 18+)

Attitudes around cost-of-living and refugee crisis



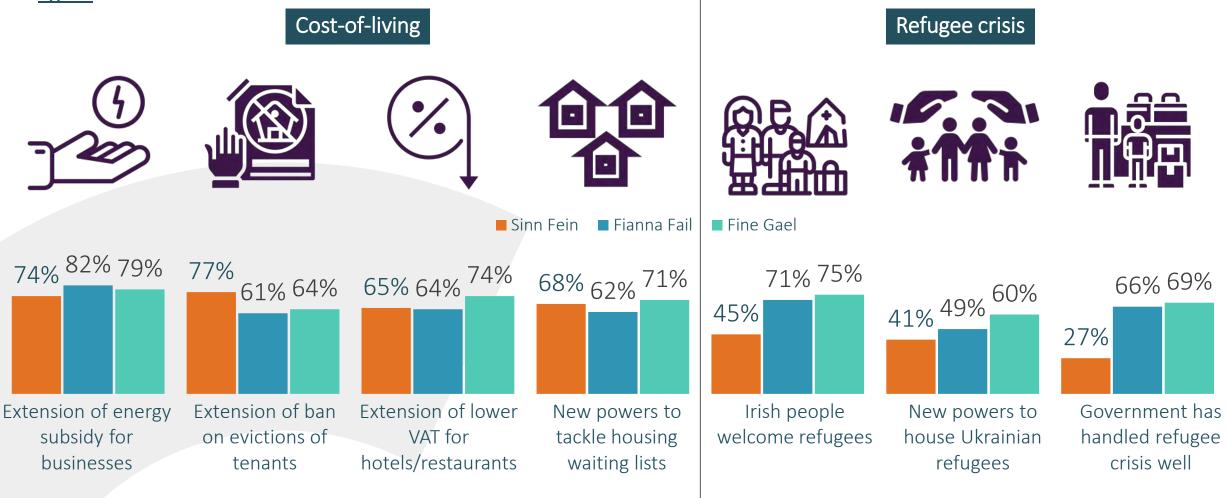


(Base: All adults 18+)

Government supports more likely to welcome refugees



Fianna Fáil/Fine Gael voters more likely than Sinn Féin to say that Irish people welcome refugees, and to support more power to house refugees, as well as to agree the government has handled the crisis well. % <u>agree</u>



(Base: All adults 18+)

REDC Women, 55+s, Munster support extending energy subsidy % say the energy subsidy scheme for businesses should be extended 77% Party Support Gender **Social Class** Region Age 72% Conn/Ulster 70% 18-34 Ind. Sinn 73% Candidate Féin 74% 85% Dublin 78% 35-54 75% Fine Fianna Fáil Gael **Rest of Leinster** 82% 79% 82% 55 +76% 76% 79% ABC1 C2DE Munster 82%

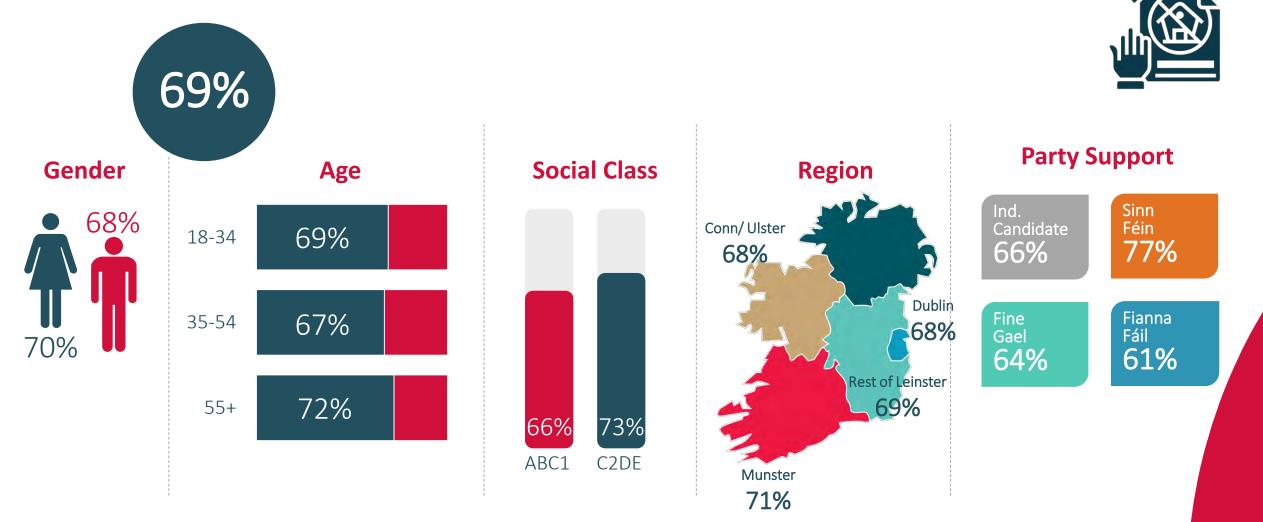
(Base: All adults 18+)

Please select the extent to which you agree or disagree with the following statements that others have made about the rising cost-of-living, the Ukrainian refugee crisis and other recent events

The energy subsidy scheme for businesses to help them cope with high energy costs should be extended

Majority in all parties support extending eviction ban

% believe the temporary ban on evictions should be extended beyond March



(Base: All adults 18+)

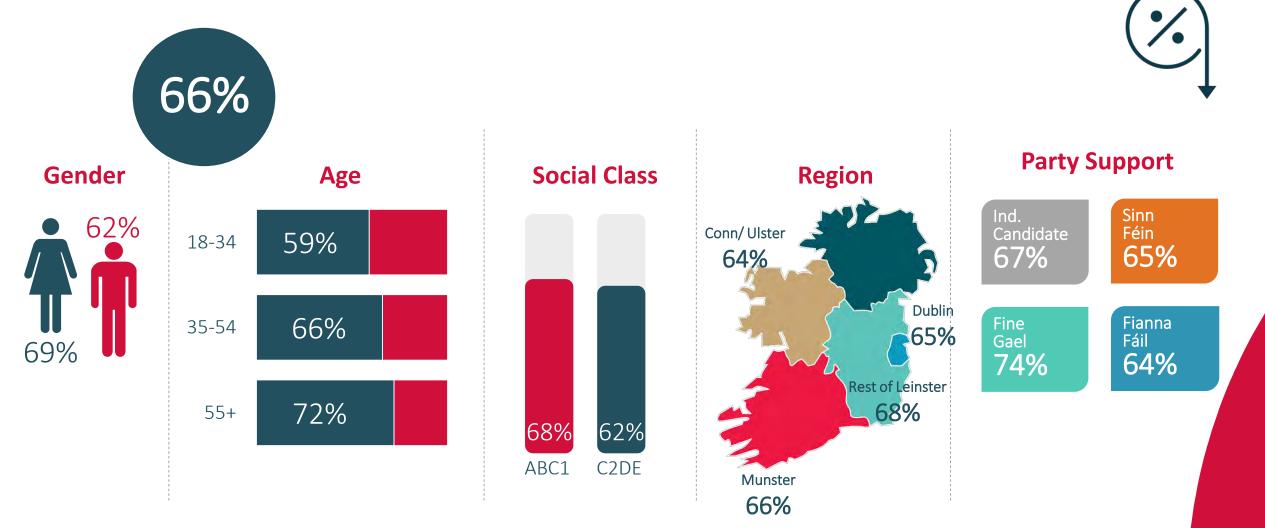
Please select the extent to which you agree or disagree with the following statements that others have made about the rising cost-of-living, the Ukrainian refugee crisis and other recent events

The current temporary ban on evictions of tenants from their homes should be extended beyond the current cut-off date of March 31st



Older cohorts most likely to support maintaining lower VAT **REDC**

% say the lower rate of VAT for hotels and restaurants should be maintained beyond February



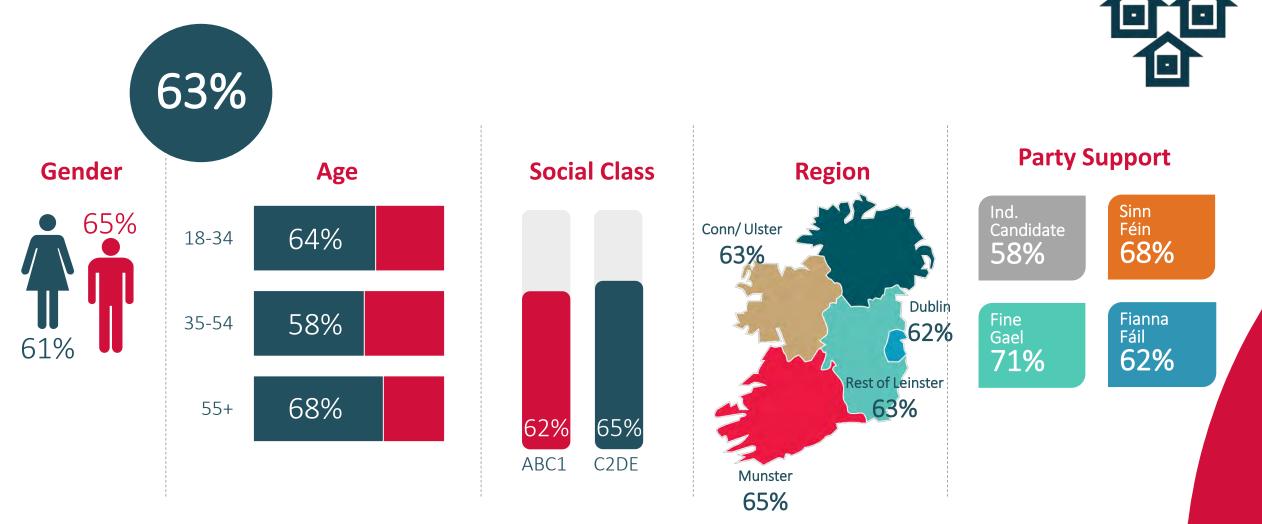
(Base: All adults 18+)

Please select the extent to which you agree or disagree with the following statements that others have made about the rising cost-of-living, the Ukrainian refugee crisis and other recent events

The lower rate of VAT of 9% for hotels and restaurants, due to increase to 13.5% at the end of February, should be maintained beyond that date

SF and FG voters support new powers to build homes

% would support new powers to build modular homes for people on waiting lists in their area



(Base: All adults 18+)

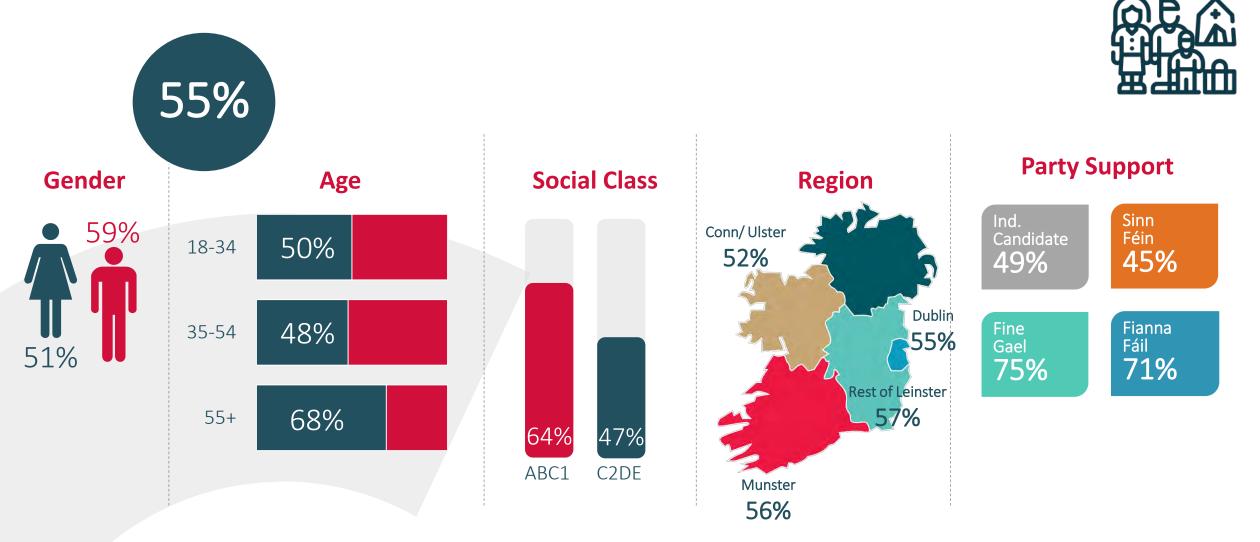
Please select the extent to which you agree or disagree with the following statements that others have made about the rising cost-of-living, the Ukrainian refugee crisis and other recent events

I would support the government using new powers to install modular homes for people on housing waiting lists without planning permission in my area

REDC

FG/FF voters & 55+s believe only far-right oppose refugees

% welcome refugees and believe only the far-right oppose this



(Base: All adults 18+)

Please select the extent to which you agree or disagree with the following statements that others have made about the rising cost-of-living, the Ukrainian refugee crisis and other recent events

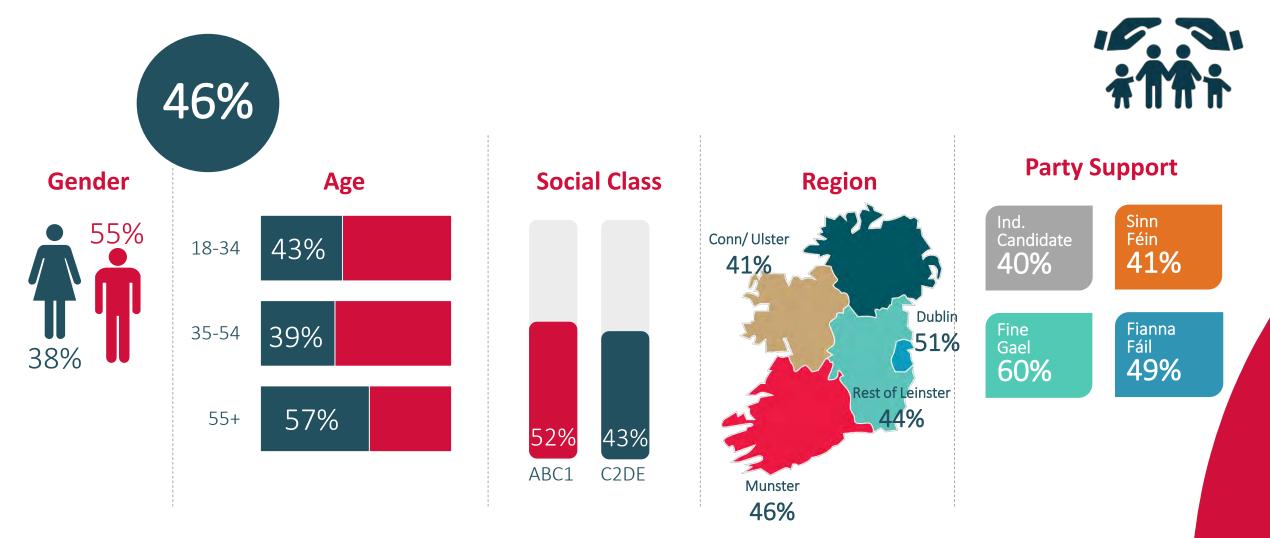
Irish people welcome refugees on the whole, it's just the far-right activists opposing this

REDC

Men and over 55s support new powers to house refugees



% would support the government using new powers to build modular homes for refugees in their area



(Base: All adults 18+)

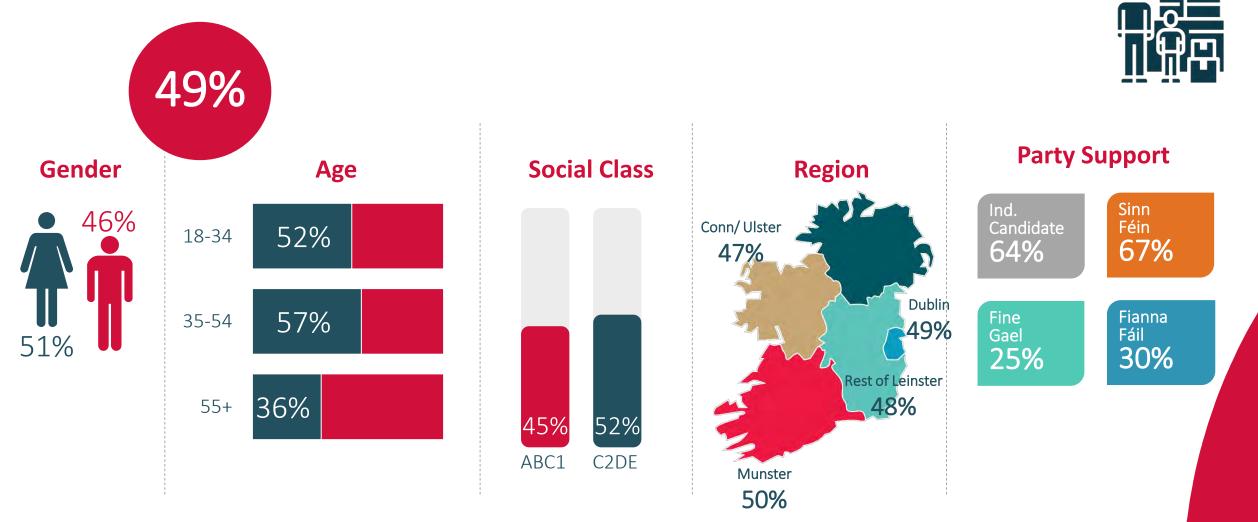
Please select the extent to which you agree or disagree with the following statements that others have made about the rising cost-of-living, the Ukrainian refugee crisis and other recent events

I would support the government using new powers to install modular homes for Ukrainian refugees without planning permission in my area

Under 55s believe the government has *not* done a good job

REDC

% think that the government is <u>not</u> doing a good job of <u>dealing with the Ukrainian refugee crisis</u>



(Base: All adults 18+)

Please select the extent to which you agree or disagree with the following statements that others have made about the rising cost-ofliving, the Ukrainian refugee crisis and other recent events

The government is doing a good job at dealing with the Ukrainian refugee crisis

About RED C

Who are we?

With offices in **Dublin**, **Dundalk** and **London** RED C are one of Ireland and the UK's premier providers of research-based consultancy services.

Founded in Dublin in 2003, we have been providing high quality research based consultancy services to both blue chip and up and coming businesses both nationally and internationally for many years.

Now **50 highly experienced and skilled** staff, look after the insight needs of companies **worldwide**.

We deliver



to business by truly understanding how humans behave, feel and act

Helping you See More Clearly, by better understanding business opportunities, plus growth, retention and change strategies

Opportunity



Understanding people, behaviour, markets, society and technology in order to uncover opportunities.

Growth


Uncovering choices, preferences and decisions that enable business to design brands, products and services that beat the competition.

Retention



Mapping and delivering easy and enjoyable customer journey's and experiences to maximize purchase and retention.

Change

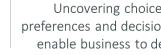


Accelerating how products and services are adopted and marketed.

Underpinned by understanding of real human behaviour, and using a set of specially designed products



System 1



Conducted in over 30 markets across the world in the past year



Using a variety of techniques to uncover & understand





RESEARCH EVALUATION DIRECTION CLARITY

See More, Clearly

