

The Business Post

Post-Election & Covid-19 Opinion Poll

March 2020





Methodology and Weighting

- RED C interviewed a random sample of 1062 adults aged 18+ online between Friday 20th and Wednesday 25th March.
- A online approach was used, among our bespoke online panel RED C Live.
- Interviews are conducted across the country and the results weighted to the profile of all adults.
- Panellists were chosen at random to complete the poll, with quotas set and weights allocated on age, gender, class and region to ensure a nationally representative sample.
- A further past vote weighting is included that weights to first preference votes stated support for parties among panellists to the actual results of General Election 2020.
- In all respects the poll was completed to the opinion polling guidelines set out by both ESOMAR and AIMRO.

REDC

Sample is drawn by RED C's own online panel, RED C Live, that consists of over 40,000 participants, recruited from online and offline means.

RED C are proud to have such a high quality resource in the market place

- Unlike most generic panels, our panellist are given fair reward for their time helping to ensure the highest levels of engagement and quality of response across our surveys.
- The RED C Live panel is **fully owned** by RED C. This ensures that panel members are not over-interviewed, enabling us to provide the highest quality standards to our clients.
- RED C Live has proven to hold higher numbers of difficult to reach sample profiles including those aged 65+ and 17-24 year olds vs. leading panel providers.

RED C have the highest online research quality standards in the industry



Pre-Screening

All respondents are pre-screened and invited to take part in the survey based on the information held on them in the panel.



Invites

Panelists are recruited for surveys a maximum of 3 times per month for ad hoc projects and once every 3 months for tracker surveys.



Fair Reward

We pay respondents €1 for every 5 minutes of survey completion, much higher than the market rate



Logic Traps

We have inbuilt logic questions and failures at these questions are rejected.



Time Delays

All surveys have in-built time delays from the appearance of questions to the presentation of response options.



The Move to Online Polling

RED C were delighted with the accuracy of our polling for the Business Post at the recent General Election 2020. The accuracy of our polls underlines the quality of our offering.

During the campaign we actually conducted 4 polls in total, two that were run on our telephone omnibus and published in the Business Post on the 26th January and the 2nd February, while we also conducted <u>two further polls online</u> using our RED Line omnibus service.

The online polls were run in order to for us to test how accurately we could predict the result of the Election using an online approach, which is very commonly used in other countries such as the UK.

The results of these online polling tests were also highly successful, with an average error of 0.80%, at a similar level to the exit poll which had 5000 interviews conducted on the day.

These results back up the quality credentials both of the RED C Live online panel generally, and also of the RED C sampling and quality control team tasked with ensuring we reach a representative sample through that panel.

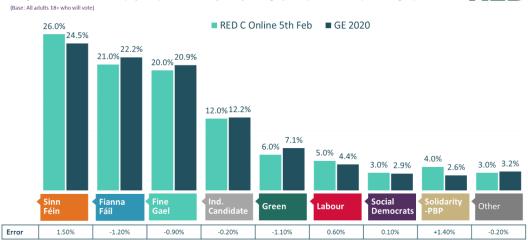
It has proved that we can, with our expert knowledge of the political landscape in Ireland and our strict quality controls, utilise a more cost effective and flexible online approach for polling moving forward.

Based on the success of these tests we have moved our regular tracking polls to a more cost effective online approach each month to measure trends in voters support for parties, with possible supplementary telephone polls where required.

Final Online Poll Test During GE 2020

First Preference Vote Intention – RED C 5th Feb vs. Result

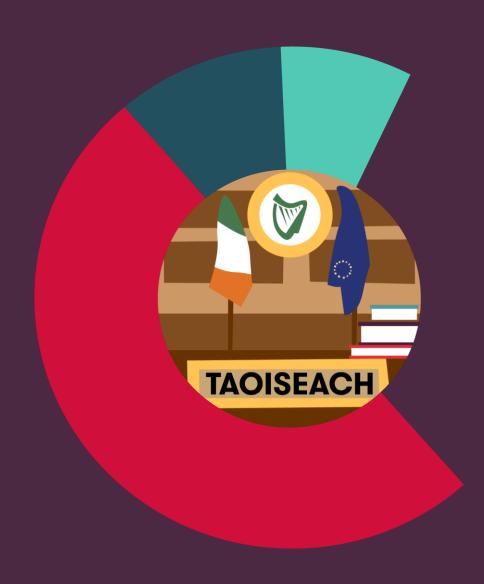




Average Error 0.80%







General Election

First Preference Vote Intention – 29th March 2020

If the general election was tomorrow which party or independent candidate do you think you would give your first preference vote to? (Past vote weighted)

(Base: All adults 18+ who will vote)



Fine Gael **34%** +13

Sinn Féin **28%** +3

Fianna Fáil **18%** -4

Change since GE2020

Undecided Voters 10%

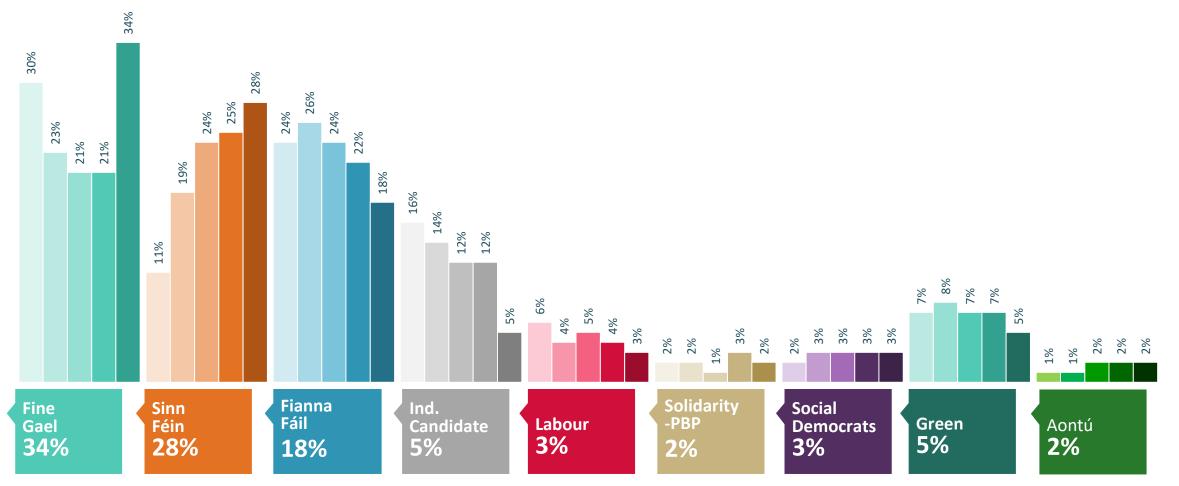


First Preference Vote Intention – 26th March 2020

If the general election was tomorrow which party or independent candidate do you think you would give your first preference vote to? (Past vote weighted)

(Base: All adults 18+ who will vote)





Other Parties 0%



Party 1st Preference Vote Intention X Demographics If the general election was tomorrow which party or independent candidate do you think you would give your first preference vote to? (Past vote weighted)

Note: Results on sub sample of the population are based on a much smaller sample size per group, and as such have a much higher margin of error. The results should therefore be treated with caution

March 2020		Gender Age			Social Class			Region					
	Total	Male	Female	18-34	35-54	55+	ABC1	C2DE	F	Dublin	Rest of Leinster	Munster	Conn/ Ulster
Fine Gael	34%	32%	37%	21%	35%	43%	40%	25%	58%	38%	40%	27%	32%
Sinn Fein	28%	27%	29%	32%	34%	19%	18%	41%	10%	28%	23%	27%	38%
Fianna Fáil	18%	20%	16%	19%	12%	24%	18%	18%	22%	9%	22%	26%	15%
Independents	5%	6%	5%	3%	7%	5%	4%	6%	2%	3%	2%	9%	7%
The Green Party	5%	4%	5%	11%	3%	3%	9%	1%	2%	10%	2%	5%	2%
Labour	3%	4%	1%	2%	3%	2%	2%	3%	0	3%	3%	2%	<1%
Social Democrats	3%	3%	2%	4%	2%	2%	5%	1%	0	3%	3%	2%	2%
Aontú	2%	2%	2%	3%	1%	2%	1%	2%	6%	1%	3%	0	3%
Solidarity - People Before Profit	2%	2%	3%	5%	3%	0	3%	3%	0	5%	2%	2%	1%

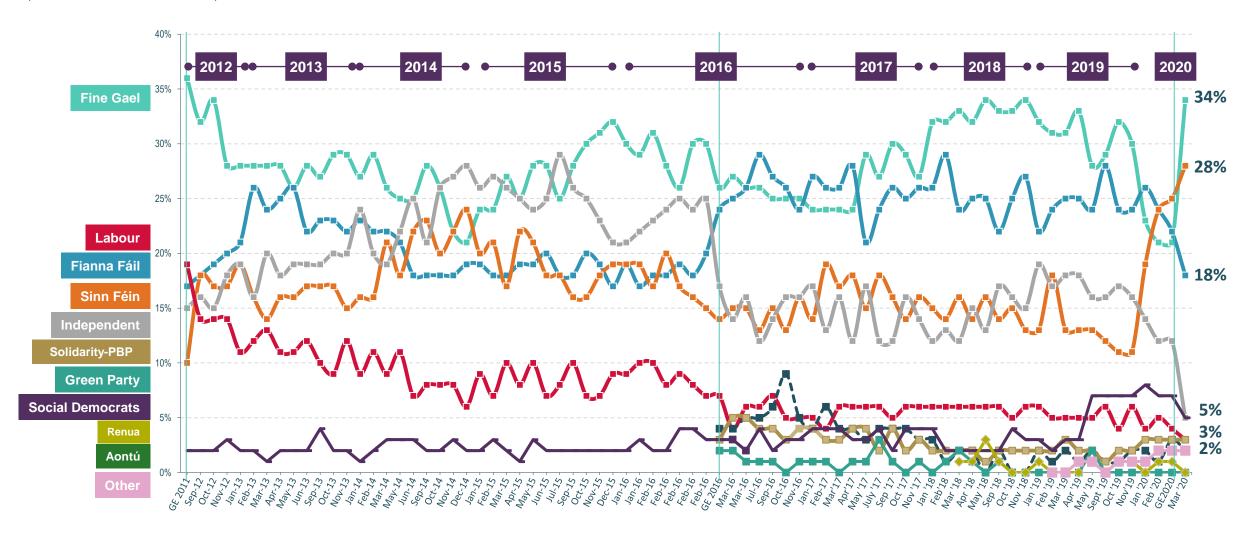
First Preference Vote Intention – Since GE 2016 Outbreak If the general election was tomorrow which party or independent candidate do you think you would give your first preference vote to? (Past vote weighted) GE2020 of Covid-(Base: All adults 18+ who will vote) 19 Confidence and Leo Varadkar 34% becomes leader of supply agreement reached FG and Taoiseach 30% 28% Fine Gael 25% Fianna Fáil 20% 18% Independent Sinn Féin Labour 10% Solidarity-PBP **Green Party** 5% **Social Democrats** 3% Renua 2% Aontú



First Preference Vote Intention – 2012-2020

If the general election was tomorrow which party or independent candidate do you think you would give your first preference vote to? (Past vote weighted)

(Base: All adults 18+ who will vote)

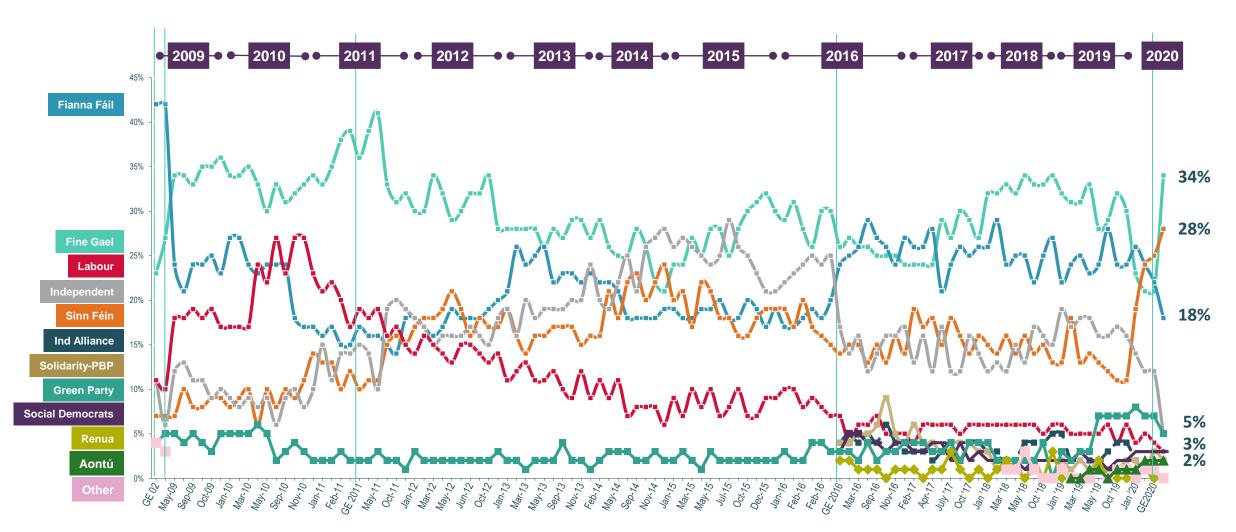






First Preference Vote Intention – 2009 to 2020

If the general election was tomorrow which party or independent candidate do you think you would give your first preference vote to? (Past vote weighted) (Base: All adults 18+ who will vote)







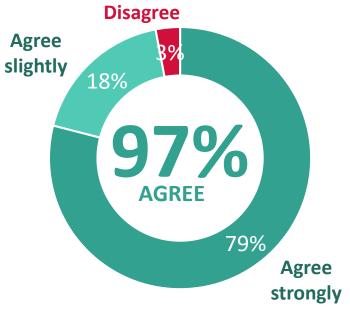


Covid-19

Attitudes towards Covid-19 policies

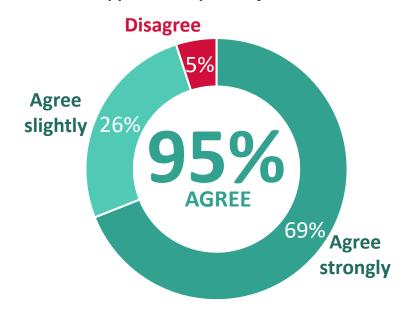
Q5. Now we would like to ask your opinion with regard to the government's handling of the Covid-19 crisis. How much do you agree or disagree with each of the following statements that other people have made?

The government should have powers to detain those found to have the virus for as long as necessary, if they refused to self-isolate



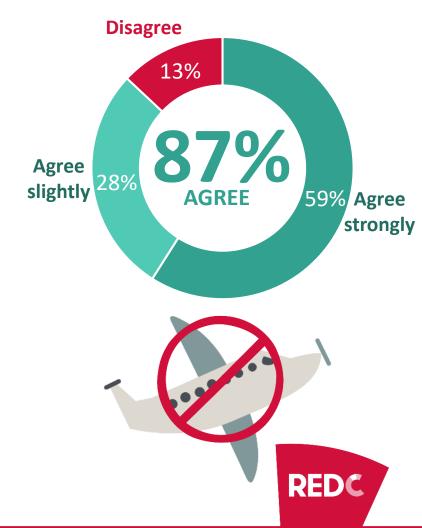


The government should have the power to stop people from moving around to suppress the spread of the virus





The government should have banned all non-essential flights into the country at the start of the coronavirus outbreak

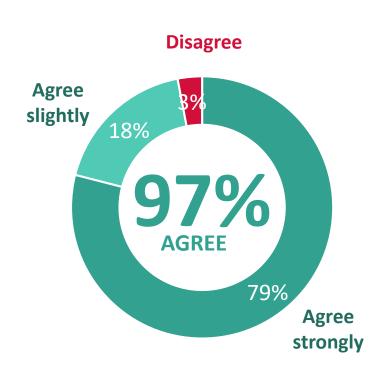


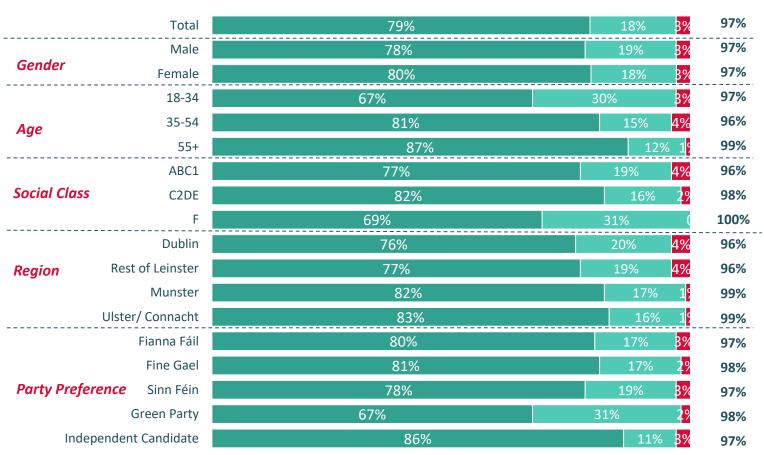
Powers of Detainment

Q5 (1). The government should have powers to detain those found to have the virus for as long as necessary, if they refused to self-isolate

(Base: All Irish Adults aged 18+ - 1062)







■ Agree strongly ■ Agree slightly

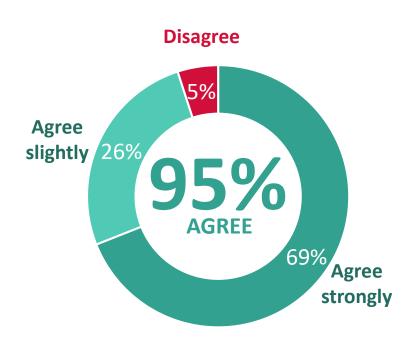
Disagree

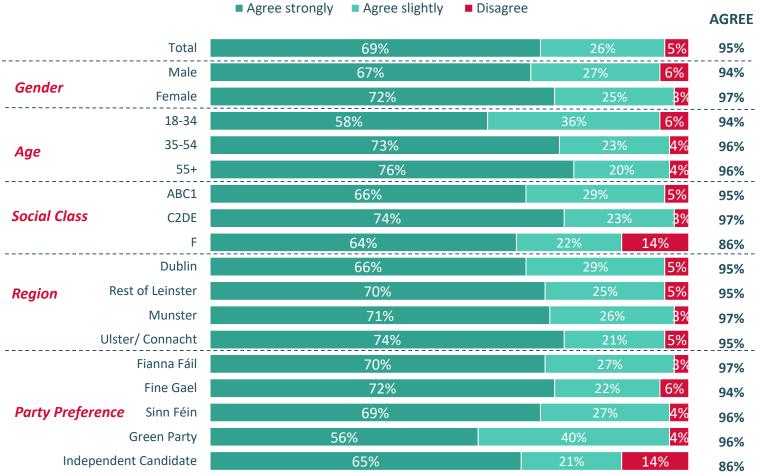
Stopping Citizens from Moving Around

Q5 (2). The government should have the power to stop people from moving around to suppress the spread of the virus

(Base: All Irish Adults aged 18+ - 1062)



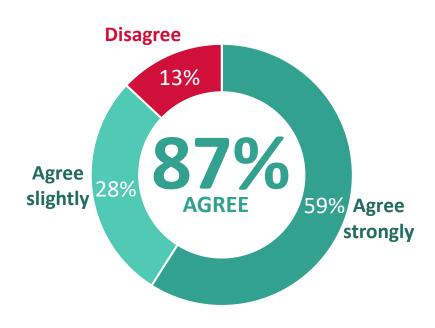


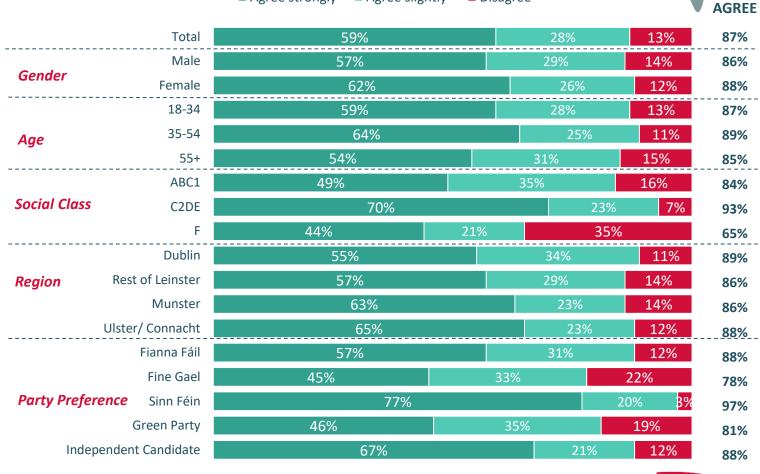


Ban All Non-Essential Flights

Q5 (3). The government should have banned all non-essential flights into the country at the start of the coronavirus outbreak

(Base: All Irish Adults aged 18+ - 1062)





Agree slightly

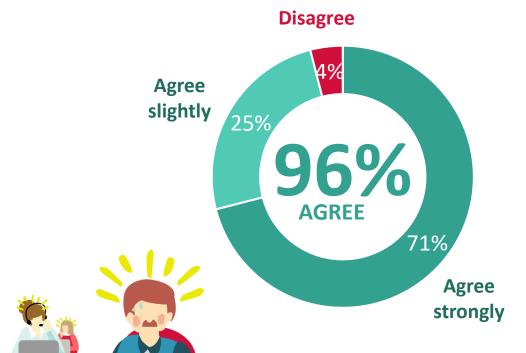
Disagree

Agree strongly

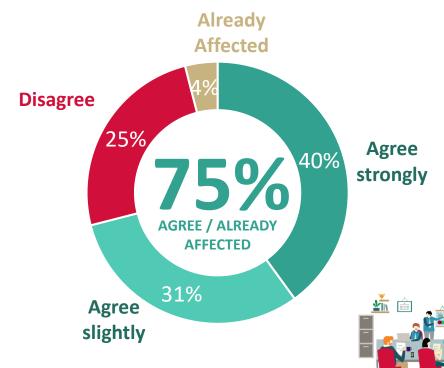
Economic Impact of Covid-19

Q5. Now we would like to ask your opinion with regard to the government's handling of the Covid-19 crisis. How much do you agree or disagree with each of the following statements that other people have made?





I am worried that my personal income/job will be affected by the coronavirus







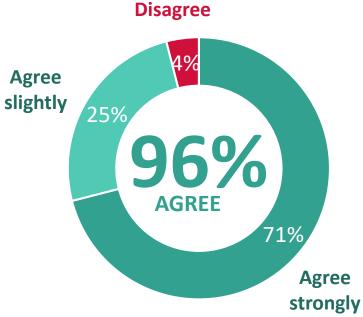
Covid-19's Impact on the Irish Economy

Q5 (5). I am concerned that the coronavirus will have a long-lasting impact on the economy

(Base: All Irish Adults aged 18+ - 1062)







e ly	
	F

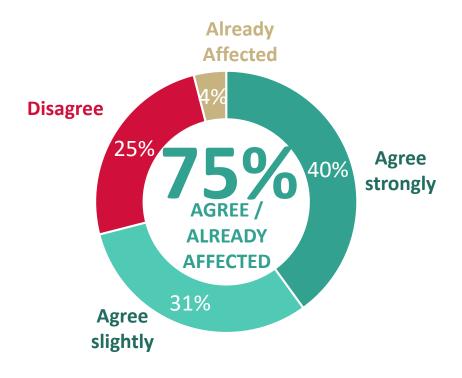
	Total	71%		25%	4%	96%
Gender	Male	65%	299	29%		94%
Gender	Female	77%		20%	3%	97%
	18-34	68%	2	7%	5%	95%
Age	35-54	76%		19%		95%
	55+	69%		28%	3%	97%
Social Class	ABC1	73%		22%	5%	95%
Social class	C2DE	71%		25%	4%	96%
	F	54%	46%		(100%
Region	Dublin	73%		22%	5%	95%
Rest of	Leinster	69%	2	5%	6%	94%
	Munster	71%		24%		95%
Ulster/ C	Connacht	70%		28% 29		98%
Fia	anna Fáil	70%		28%	2%	98%
Party Preference F	Fine Gael	66%	29)%	5%	95%
9	Sinn Féin	74%		22%	4%	96%
Gre	een Party	83%		15%	2%	98%
Independent Ca	andidate	80%		20%	0	100%




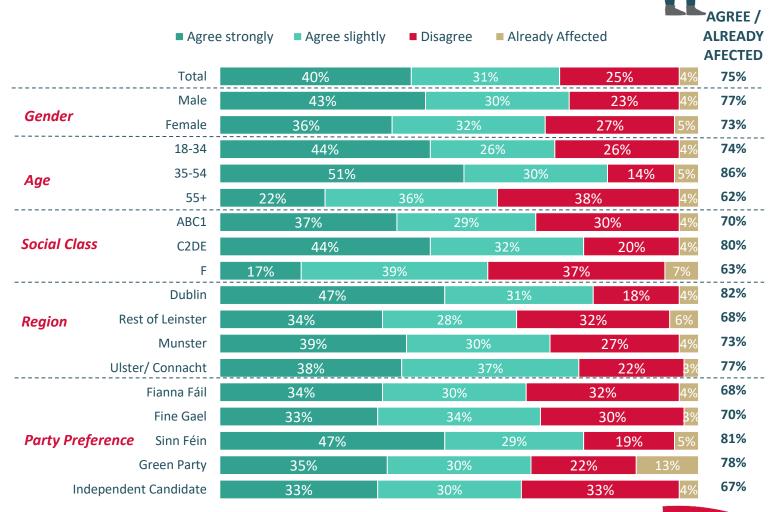
Its Impact on Personal Income and Employment

Q5 (4). I am worried that my personal income/job will be affected by the coronavirus

(Base: All Irish Adults aged 18+ - 1062)







THANK YOU

