

## General Election Campaign Opinion Poll



February 2020



## **Methodology and Weighting**

- / RED C interviewed a random sample of 1000 adults aged 18+ by telephone between the 25<sup>th</sup> 30<sup>th</sup> January 2020.
- / A random digit dial (RDD) method is used, with a mixture of mobile and landline sample, to ensure a random selection process of households to be included with 98% coverage – this also ensures that ex-directory households are covered.
- / Interviews are conducted across the country and the results weighted to the profile of all adults.
- / A further past vote weighting is included that takes the recall for how people voted in the last election, compares this to the actual results and weights the data between the two.
- / Vote intention results are weighted based on turnout, including both how likely each respondent is to actually go and vote, as well as whether or not they voted in the last general election.
- / In all respects the poll was completed to the opinion polling guidelines set out by both ESOMAR and AIMRO.









# **General Election**

#### **First Preference Vote Intention – 2<sup>nd</sup> February 2020**

If the general election was tomorrow which party or independent candidate do you think you would give your first preference vote to? (Past vote weighted)

(Base: All adults 18+ who will vote)



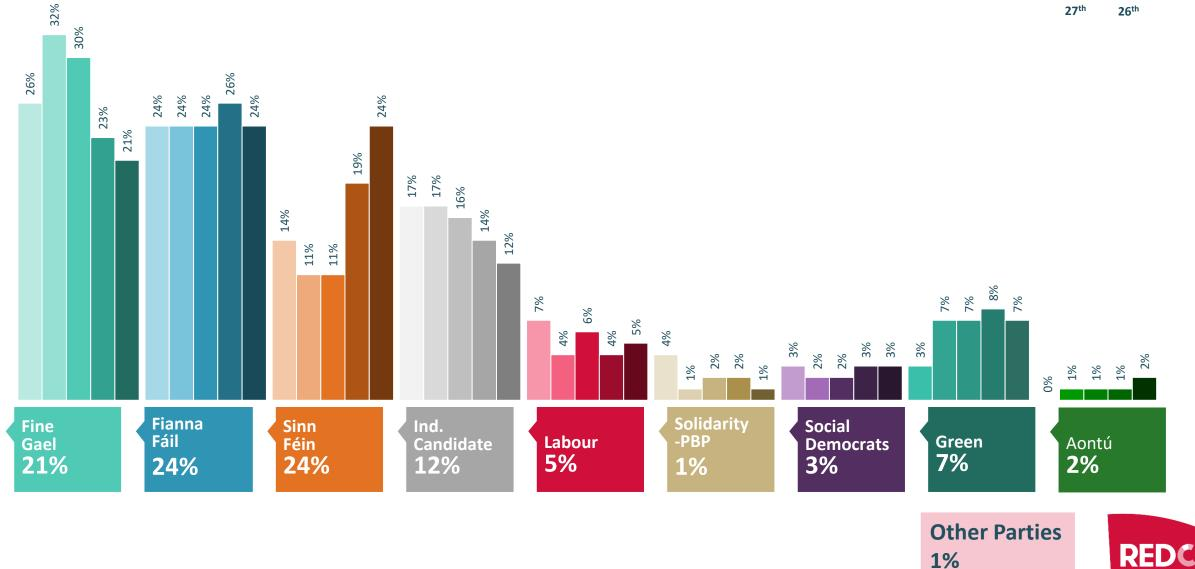


## **First Preference Vote Intention – 2<sup>nd</sup> February 2020**

If the general election was tomorrow which party or independent candidate do you think you would give your first preference vote to? (Past vote weighted)

#### (Base: All adults 18+ who will vote)





## **Party 1<sup>st</sup> Preference Vote Intention X Demographics**

If the general election was tomorrow which party or independent candidate do you think you would give your first preference vote to? (Past vote weighted)

#### Note: Results on sub sample of the population are based on a much smaller sample size per group, and as such have a much higher margin of error. The results should therefore be treated with caution

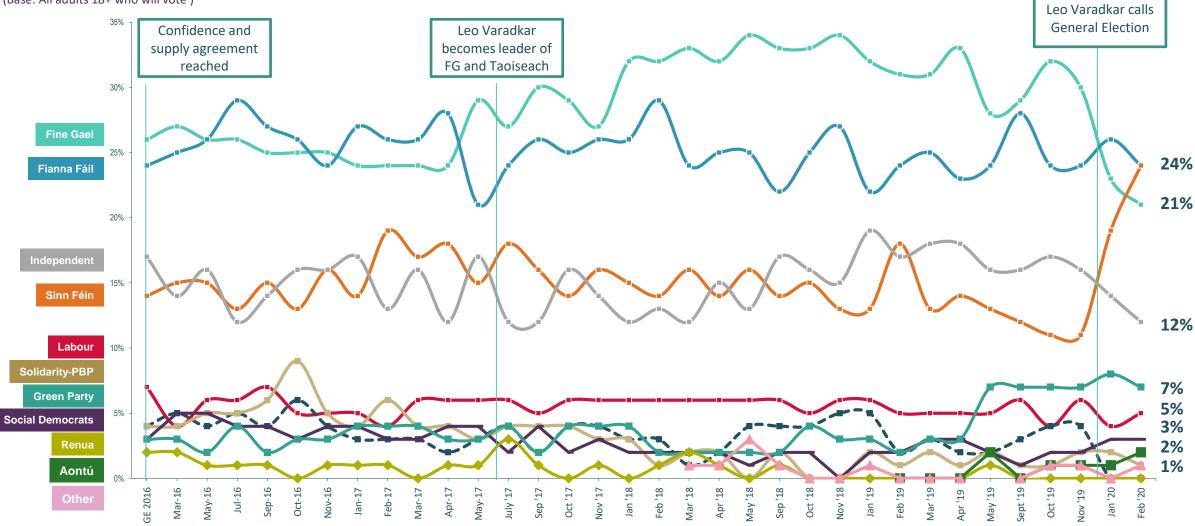
| February 2020                     |       | Gender |        | Age   |       |     | Social Class |      |     | Region |                     |         |                 |
|-----------------------------------|-------|--------|--------|-------|-------|-----|--------------|------|-----|--------|---------------------|---------|-----------------|
|                                   | Total | Male   | Female | 18-34 | 35-54 | 55+ | ABC1         | C2DE | F   | Dublin | Rest of<br>Leinster | Munster | Conn/<br>Ulster |
| Fianna Fáil                       | 24%   | 24%    | 24%    | 18%   | 19%   | 32% | 22%          | 23%  | 48% | 19%    | 26%                 | 27%     | 23%             |
| Sinn Fein                         | 24%   | 27%    | 20%    | 35%   | 29%   | 11% | 19%          | 29%  | 11% | 27%    | 20%                 | 21%     | 29%             |
| Fine Gael                         | 21%   | 20%    | 22%    | 15%   | 18%   | 27% | 22%          | 18%  | 32% | 19%    | 25%                 | 18%     | 20%             |
| Independents                      | 12%   | 11%    | 13%    | 8%    | 14%   | 13% | 12%          | 14%  | 4%  | 9%     | 8%                  | 16%     | 18%             |
| The Green Party                   | 7%    | 5%     | 10%    | 12%   | 7%    | 5%  | 9%           | 6%   | 4%  | 14%    | 5%                  | 6%      | 2%              |
| Labour                            | 5%    | 5%     | 5%     | 4%    | 5%    | 6%  | 6%           | 5%   | 0   | 5%     | 6%                  | 7%      | 1%              |
| Social Democrats                  | 3%    | 2%     | 3%     | 4%    | 3%    | 1%  | 3%           | 2%   | 0   | 3%     | 4%                  | 0       | 4%              |
| Aontú                             | 2%    | 3%     | 2%     | 1%    | 2%    | 4%  | 5%           | 1%   | 0   | <1%    | 3%                  | 4%      | 2%              |
| Solidarity - People Before Profit | 1%    | 1%     | 1%     | 2%    | 2%    | 1%  | 1%           | 1%   | 1%  | 3%     | 1%                  | 1%      | 1%              |
| Other Party                       | 1%    | 2%     | 0      | 1%    | 1%    | 0   | 1%           | 1%   | 0   | 1%     | 2%                  | 0       | 0               |



#### **First Preference Vote Intention – Since GE 2016**

If the general election was tomorrow which party or independent candidate do you think you would give your first preference vote to? (Past vote weighted)

(Base: All adults 18+ who will vote )

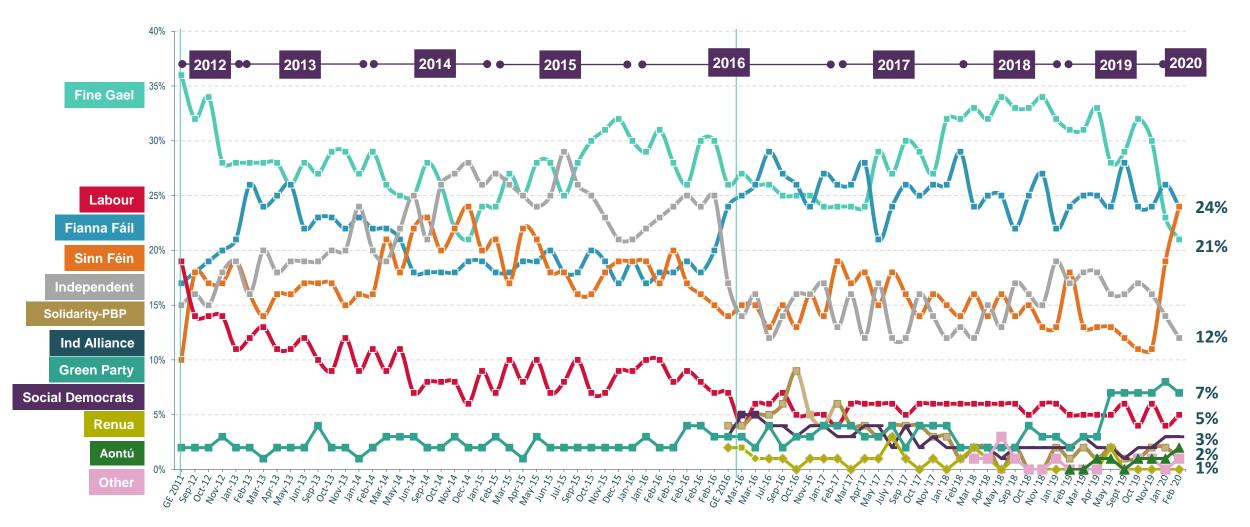




#### **First Preference Vote Intention – 2012-2020**

If the general election was tomorrow which party or independent candidate do you think you would give your first preference vote to? (Past vote weighted)

(Base: All adults 18+ who will vote )



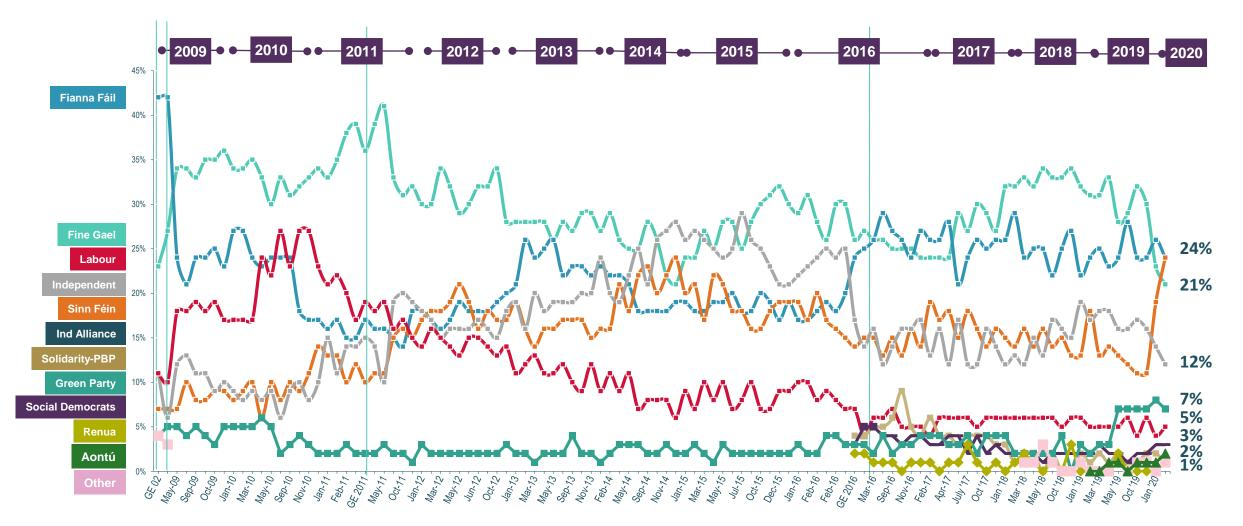




#### **First Preference Vote Intention – 2009 to 2020**

If the general election was tomorrow which party or independent candidate do you think you would give your first preference vote to? (Past vote weighted)

#### (Base: All adults 18+ who will vote )



Note; From GE 2016 Onwards, 'Independents/Others' split out to show Solidarity-PBP, Social Democrats & Renua separately

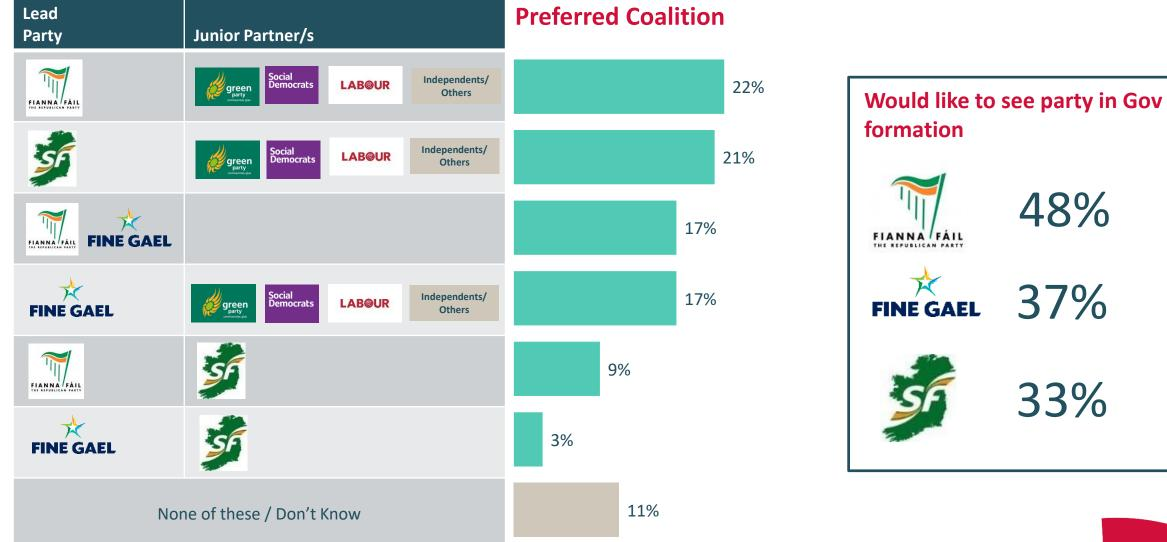


# **Preferred Coalitions**

### What Coalition do Voters Want to See – Feb 2020

Q. It is likely that a coalition of parties will be required to form a government after the next election. Can you tell me which of the following possible coalition you think will be best for Ireland?

(Base: All likely voters, n = 813)



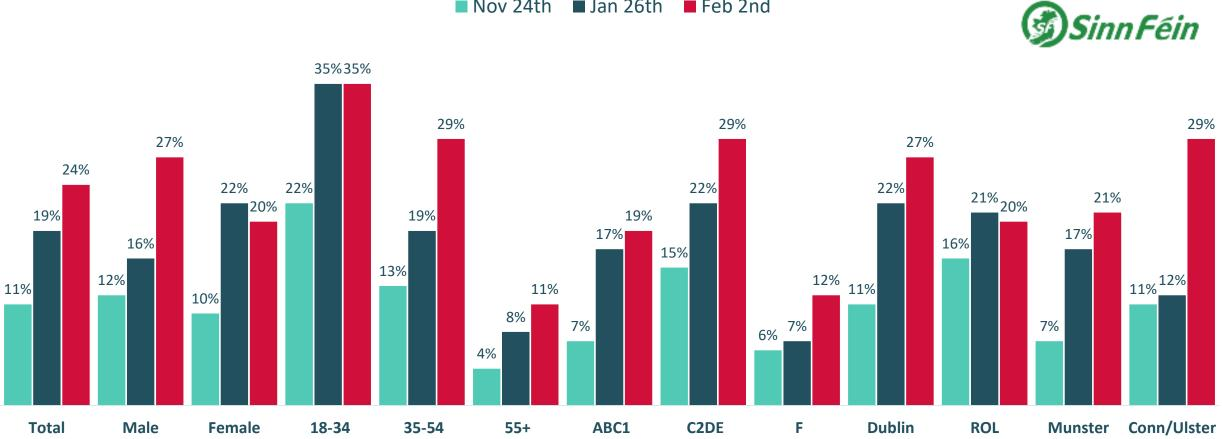
# REDC 11

## Why are Voters Moving to Sinn Féin?

#### **First Preference Vote Intention – Sinn Fein**

If the general election was tomorrow which party or independent candidate do you think you would give your first preference vote to? (Past vote weighted)

Note: Results on sub sample of the population are based on a much smaller sample size per group, and as such have a much higher margin of error. The results should therefore be treated with caution



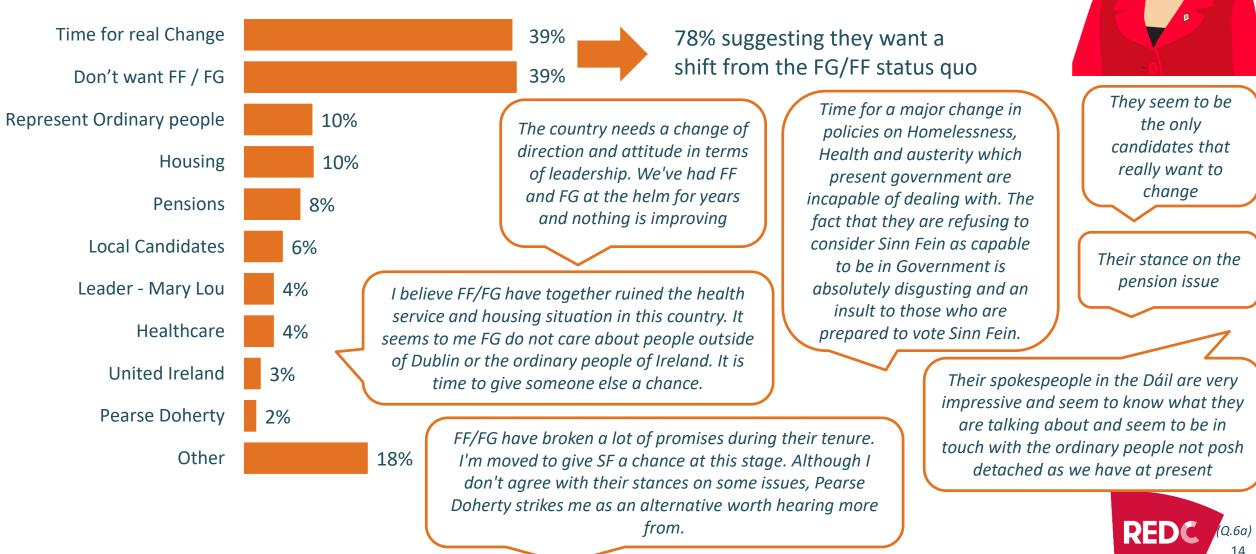


■ Nov 24th ■ Jan 26th ■ Feb 2nd

## **Reasons for moving to Sinn Féin**

*Q.* Why are you thinking that you will give that party a first preference vote in the upcoming general election? What other reason do you have for choosing that party this time?

#### Base: All those giving 1<sup>st</sup> preference to Sinn Féin that didn't in GE2016



# THANK YOU

REDC