

## The Sunday Business Post

# General Election Opinion Poll

September 2019





#### **Methodology and Weighting**

- RED C interviewed a random sample of 1000 adults aged 18+ by telephone between the 5<sup>th</sup> 12<sup>th</sup> September 2019.
- / A random digit dial (RDD) method is used to ensure a random selection process of households to be included – this also ensures that ex-directory households are covered.
- / Half of the sample are interviewed using an RDD landline sample, with the other half conducted using an RDD mobile phone sample, this ensures 98% coverage of the population reaching landline only households, mobile only households and those with both a landline and a mobile.
- / Interviews were conducted across the country and the results weighted to the profile of all adults. A further past vote weighting is included that takes the recall for how people voted at the <u>last election</u>, compares this to the actual results and weights the data between the two.
- ✓ Vote intention results are weighted based on turnout, including both how likely each respondent is to actually go and vote on a 10 point scale, where 1 is not at all likely and 10 is very likely, as well as whether or not they voted in the last general election.
- In all respects the poll was completed to the opinion polling guidelines set out by both ESOMAR and AIMRO.







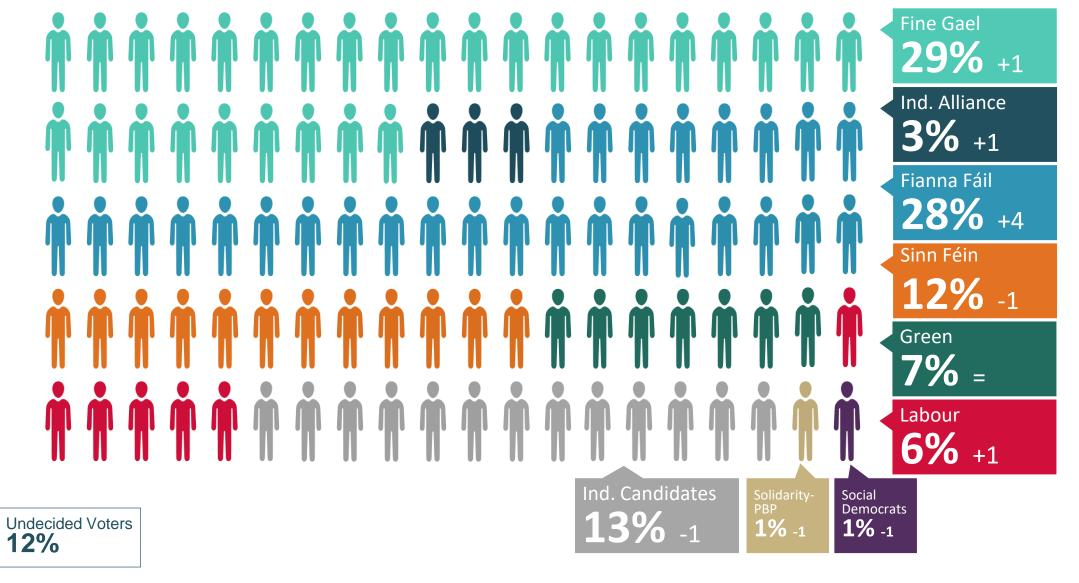


# **General Election**

#### **First Preference Vote Intention – 15th September 2019**

If the general election was tomorrow which party or independent candidate do you think you would give your first preference vote to? (Past vote weighted)


(Base: All adults 18+ who will vote)

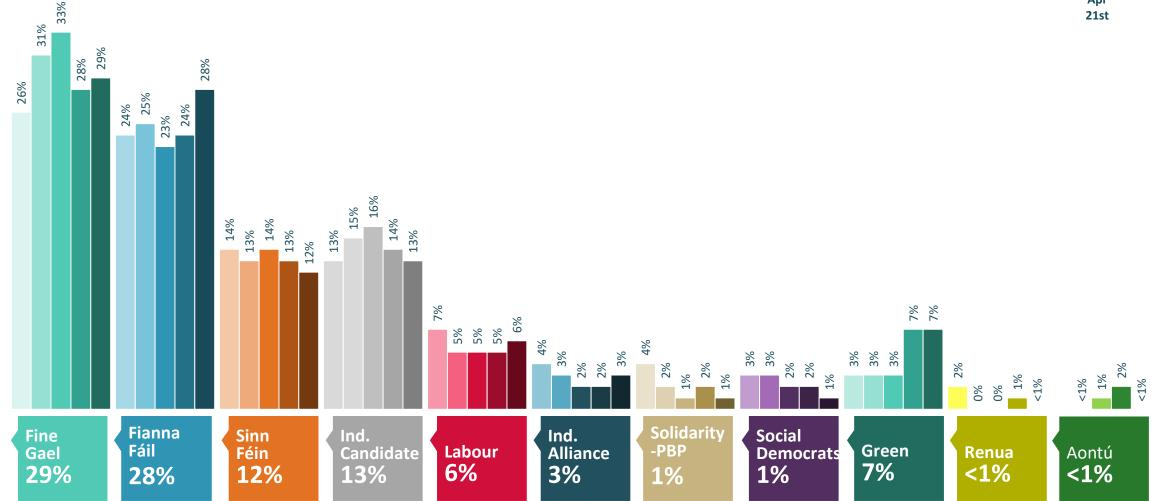


#### **First Preference Vote Intention – September '19**

If the general election was tomorrow which party or independent candidate do you think you would give your first preference vote to? (Past vote weighted)

#### (Base: All adults 18+ who will vote)







### Party Preference X Demographics If the general election was tomorrow which party or independent candidate do you think you would give your first preference vote to? (Past vote weighted)c

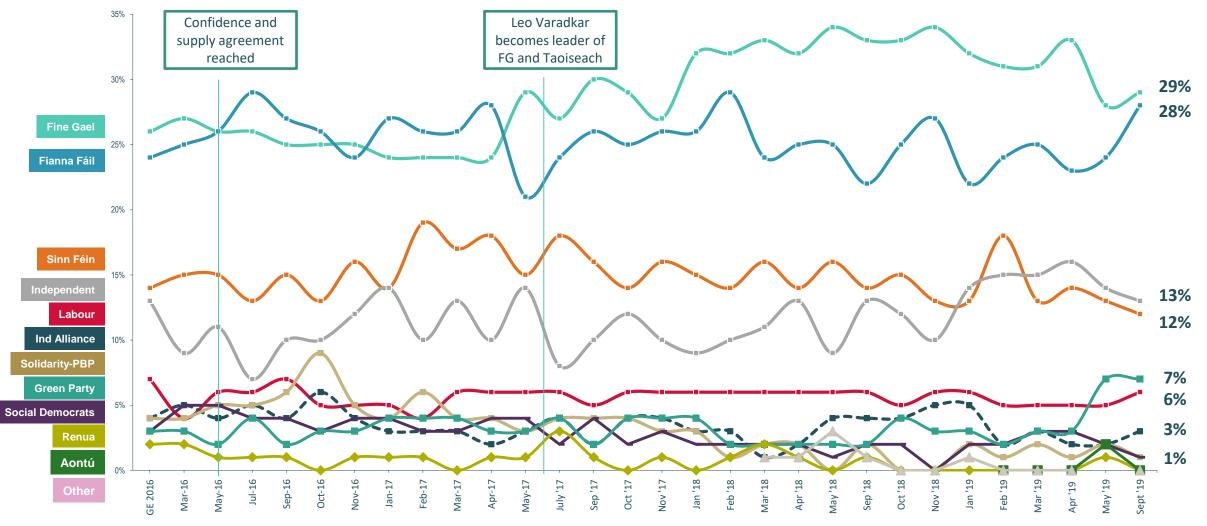
		Ger	der	Age			Social Class			Region			
	Total	Male	Female	18-34	35-54	55+	ABC1	C2DE	F	Dublin	Rest of Leinster	Munster	Conn/ Ulster
Fine Gael	29%	31%	28%	23%	29%	33%	31%	25%	50%	27%	31%	35%	22%
Fianna Fáil	28%	29%	26%	22%	26%	32%	28%	26%	33%	16%	31%	30%	35%
Other Independent Candidate	13%	14%	12%	10%	16%	11%	12%	15%	9%	12%	13%	15%	11%
Sinn Fein	12%	9%	13%	17%	11%	9%	6%	17%	2%	15%	11%	5%	17%
The Green Party	7%	5%	9%	16%	7%	3%	6%	8%	4%	12%	7%	3%	7%
Labour	6%	5%	7%	6%	6%	6%	9%	4%	2%	8%	5%	9%	1%
Independent Alliance Candidate	3%	3%	3%	1%	3%	4%	4%	3%	0%	5%	2%	2%	4%
Solidarity- People Before Profit	1%	1%	1%	4%	<1%	<1%	2%	1%	0%	3%	0%	1%	0%
Social Democrats	1%	1%	1%	1%	<1%	1%	1%	1%	0%	1%	<1%	<1%	1%
Aontú (February 2019)	<1%	1%	<1%	0%	1%	<1%	<1%	<1%	0%	0%	<1%	<1%	1%
Renua	<1%	1%	0%	0%	<1%	1%	1%	0%	0%	1%	0%	0%	<1%
Other Party	<1%	<1%	<1%	0%	1%	0%	<1%	0%	0%	0%	<1%	0%	1%



#### **First Preference Vote Intention – Since GE 2016**

If the general election was tomorrow which party or independent candidate do you think you would give your first preference vote to? (Past vote weighted)

#### (Base: All adults 18+ who will vote )

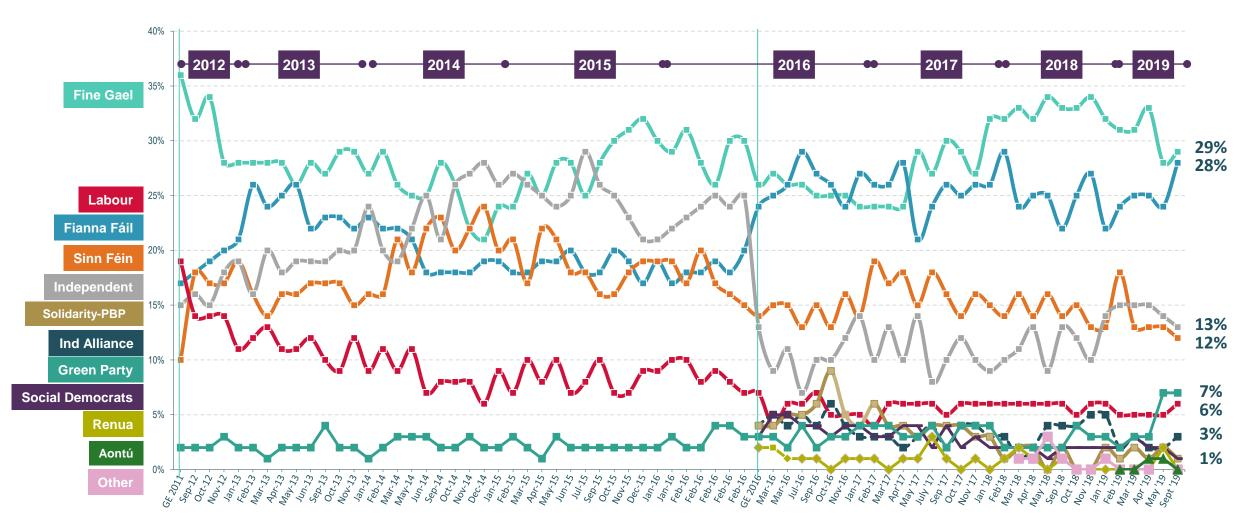




#### **First Preference Vote Intention – 2012-2019**

If the general election was tomorrow which party or independent candidate do you think you would give your first preference vote to? (Past vote weighted)

(Base: All adults 18+ who will vote )



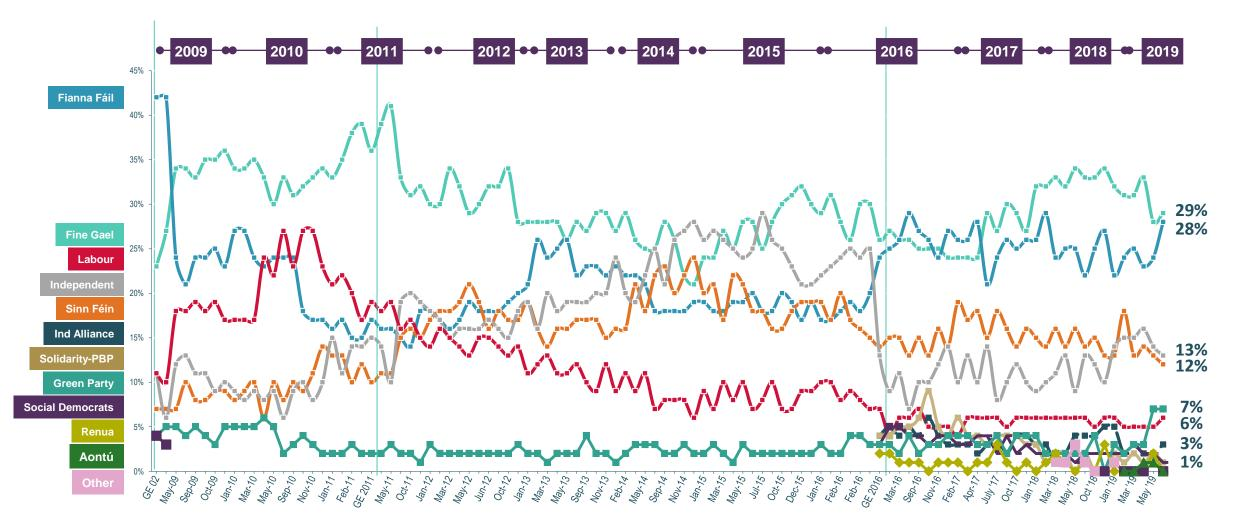
Note; From GE 2016 Onwards, 'Independents/Others' split out to show Solidarity-PBP, Social Democrats & Renua separately



#### **First Preference Vote Intention – 2009 to 2019**

If the general election was tomorrow which party or independent candidate do you think you would give your first preference vote to? (Past vote weighted)

#### (Base: All adults 18+ who will vote )



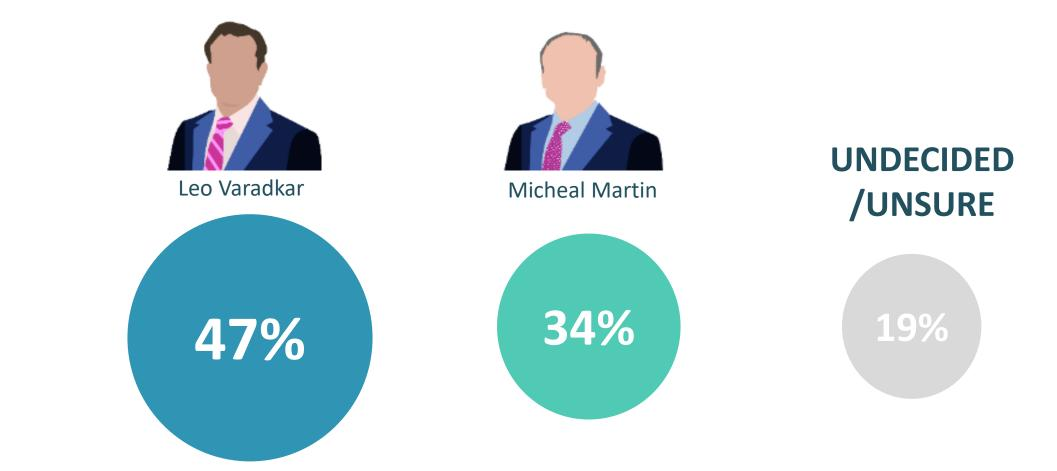
Note; From GE 2016 Onwards, 'Independents/Others' split out to show Solidarity-PBP, Social Democrats & Renua separately



#### **Best person to lead us through Brexit**

Q5. If you had to choose between the two, do you think that Leo Varadkar or Micheál Martin would be the best person to lead the country through the Brexit Crisis?

(Base: All Irish Adults aged 18+ - 1000)







#### **Best person to lead us through Brexit x Demographics**

Q5. If you had to choose between the two, do you think that Leo Varadkar or Micheál Martin would be the best person to lead the country through the Brexit Crisis?

(Base: All Irish Adults aged 18+ - 1000)



	Total	47%	34%	19%				
Gender	Male	45%		37%	18%			
	Female	50%	30%	20%				
Age	18-34	46%	29%	25%				
	35-54	50%		31%	199	19%		
	55+	45%		41%		14%		
Social Class	ABC1	55%		17%				
	C2DE	41%		39%	20%	20%		
	F	50%	33%	1	17%			
Region	Dublin	51%		28%		21%		
	Rest of Leinster	47%		33%	20%			
	Munster	46%		38%	1	16%		
	Ulster/ Connacht	46%		37%	1	17%		
Voting Intentions	Fianna Fáil	32%		58%			10%	
	Fine Gael		80%	80%			7%	
	Sinn Féin	30%		46%		24%	24%	
Independent Candidate		35%		43%				
Green Party			64%		18%	18	%	



#### Are people cutting back in personal spend a in anticipation of Brexit?

Q6 Have you made any cut backs in personal spending in preparation for a possible economic downturn that might follow Brexit?

(Base: All Irish Adults aged 18+ - 1000)

# 20%

Have made cut backs in personal spending in preparation of a possible economic downturn coming from Brexit



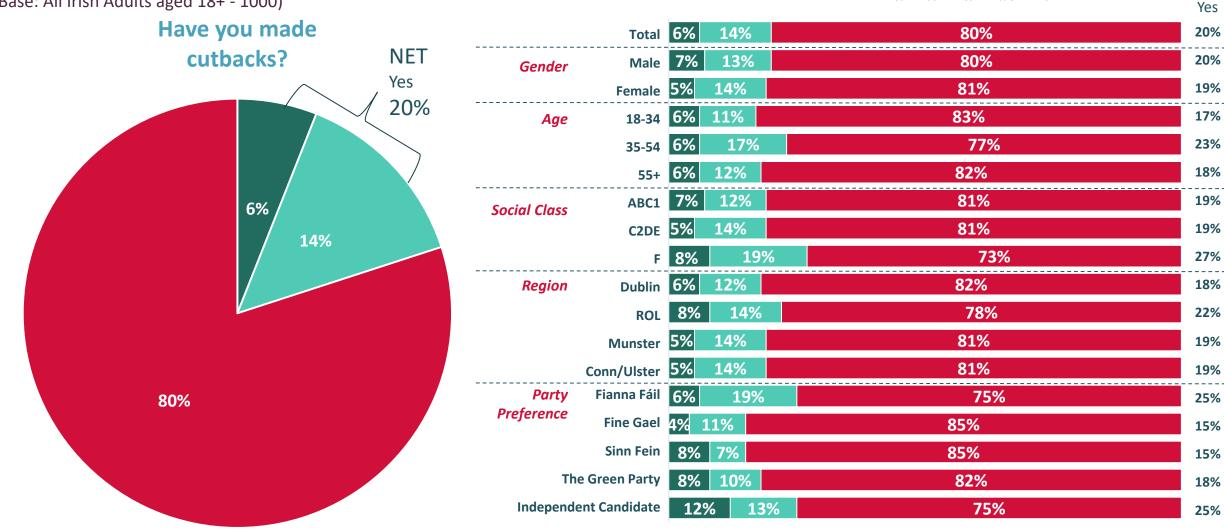


#### **Cut backs in Personal Spend X Demographics**

Q6 Have you made any cut backs in personal spending in preparation for a possible economic downturn that might follow Brexit?

(Base: All Irish Adults aged 18+ - 1000)

■ Yes - A lot ■ Yes - A little ■ No



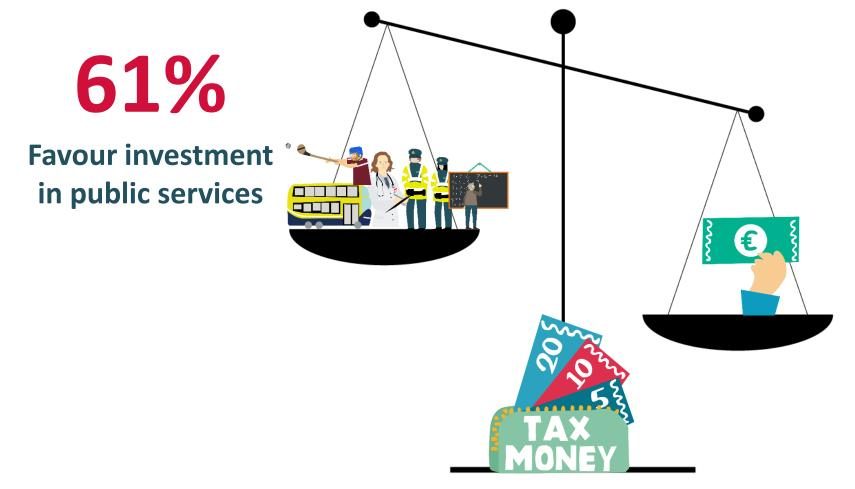


NET

#### Preference for tax cuts/social welfare increases OR investment in public services

Q7 In the next budget, would you prefer to see tax cuts and/or increases to social welfare that benefit you personally, OR would you rather that any available funds are instead invested in improving public services?

(Base: All Irish Adults aged 18+ - 1000)



**39%** 

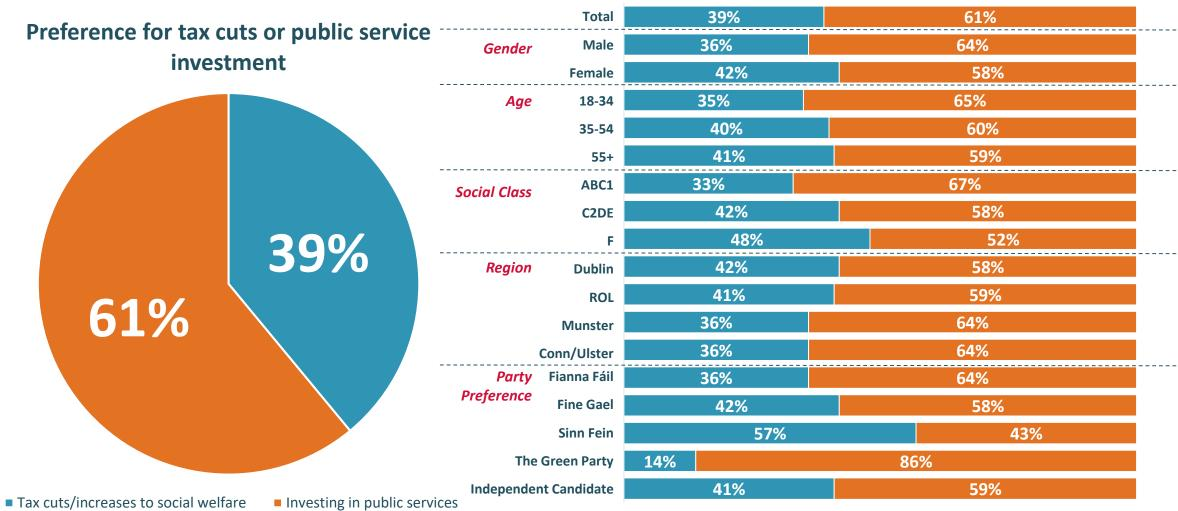
Favour tax cuts or increases to social welfare payments that would benefit them personally



#### Preference for tax cuts/social welfare increases OR invest in public services

Q7 In the next budget, would you prefer to see tax cuts and/or increases to social welfare that benefit you personally, OR would you rather that any available funds are instead invested in improving public services? Tax cuts/social welfare Public services

(Base: All Irish Adults aged 18+ - 1000)





# THANK YOU

