



# **General Election Opinion Poll**

17<sup>th</sup> July 2016





# **Methodology and Weighting**

- RED C interviewed a random sample of 1,004 adults aged 18+ by telephone between the 11<sup>th</sup> and 13<sup>th</sup> July 2016.
- A random digit dial (RDD) method is used to ensure a random selection process of households to be included – this also ensures that ex-directory households are covered.
- Half of the sample are interviewed using an RDD landline sample, with the other half conducted using an RDD mobile phone sample, this ensures 98% coverage of the population reaching landline only households, mobile only households and those with both a landline and a mobile.
- Interviews were conducted across the country and the results weighted to the profile
  of all adults. A further past vote weighting is included that takes the recall for how
  people voted at the <u>last election</u> and weights this to the exact result at the last
  election.
- Vote intention results are based on those who will actually go and vote, using a 10 point scale, where 1 is not at all likely and 10 is very likely, those rating 8 to 10 are included as being those who will <u>definitely</u> go and vote.
- In all respects the poll was completed to the opinion polling guidelines set out by both ESOMAR and AIMRO.



# First Preference Vote Intention – 17<sup>th</sup> July 2016

If the general election was tomorrow which party or independent candidate do you think you would give your first preference vote to? (Past vote weighted)

(Base: All adults 18+ who will vote)



Undecided Voters **7%** 

AAA-PBP **5%** =

Social Democrats **4%** =

Green **4%** +2

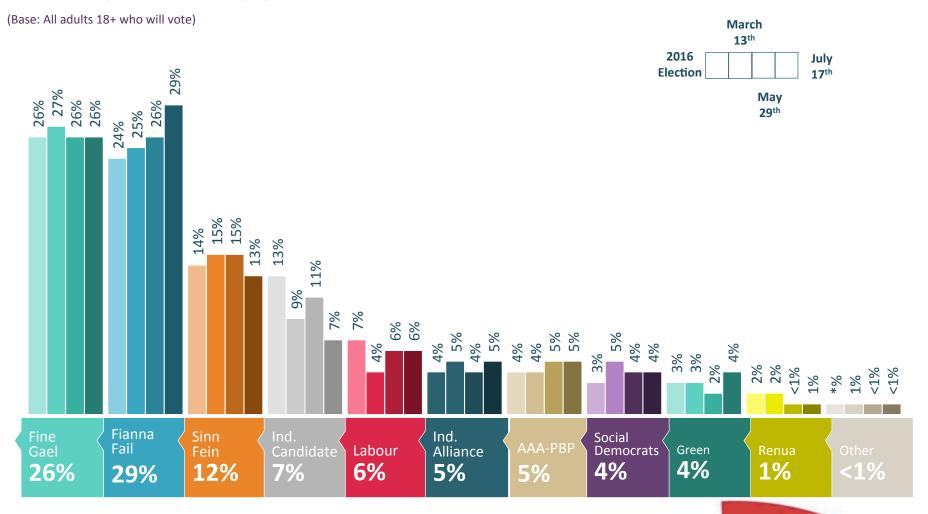
Renua **1%** =

Other **<1%** =

REDC

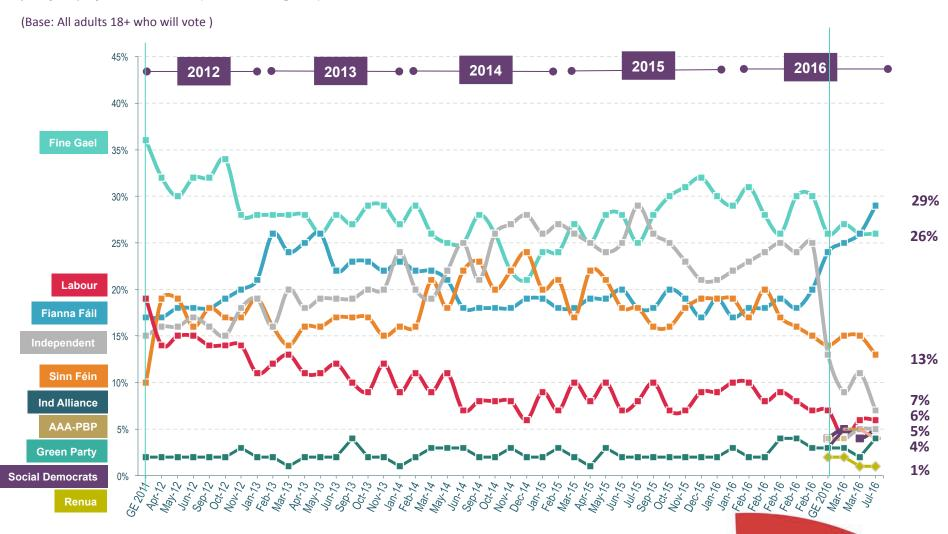
# First Preference Vote Intention – July '16

If the general election was tomorrow which party or independent candidate do you think you would give your first preference vote to? (Past vote weighted) + PROMPT If Independent Candidate for party.



# First Preference Vote Intention – 2012-2016

If the general election was tomorrow which party or independent candidate do you think you would give your first preference vote to? (Past vote weighted)

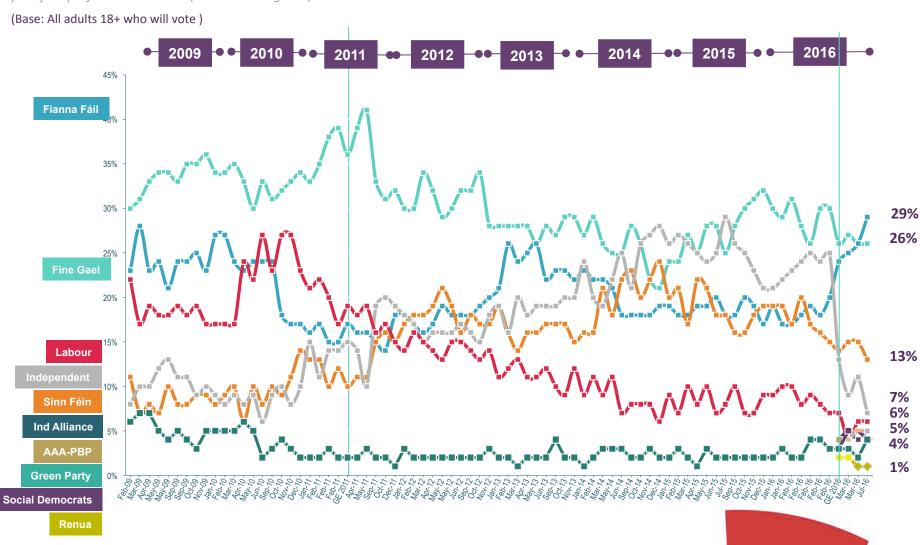


Note; From GE 2016 Onwards, 'Independents/Others' split out to show AAA-PBP, Social Democrats & Renua separately



# First Preference Vote Intention – 2009 to 2016

If the general election was tomorrow which party or independent candidate do you think you would give your first preference vote to? (Past vote weighted)



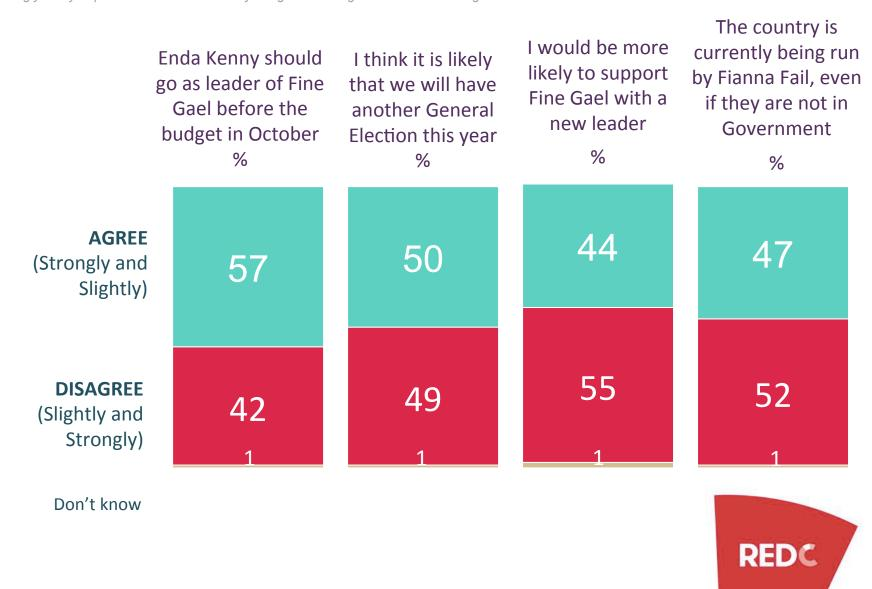
Note; From GE 2016 Onwards, 'Independents/Others' split out to show AAA-PBP, Social Democrats & Renua separately



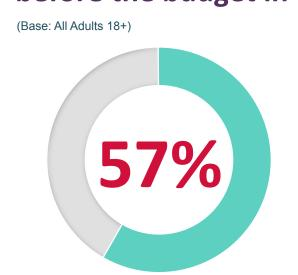
# **Attitudes towards the Current Political Situation**

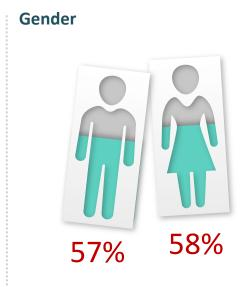
(Base: All adults 18+)

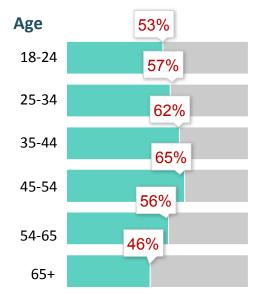
Now I would like to ask you some questions about the current political situation in Ireland. On a scale of 1 to 4 where 1 is disagree strongly and 4 is agree strongly can you please tell me how much you agree or disagree with the following statements



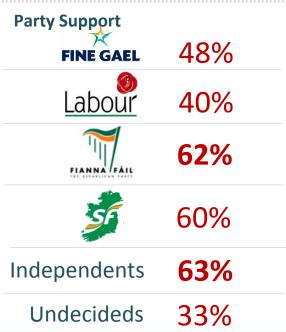
# Who agrees that Enda Kenny should go as leader of Fine Gael before the budget in October

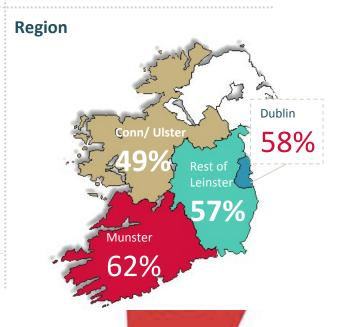








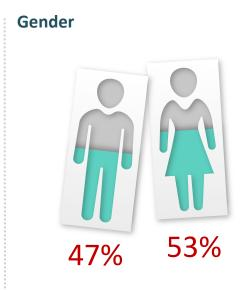


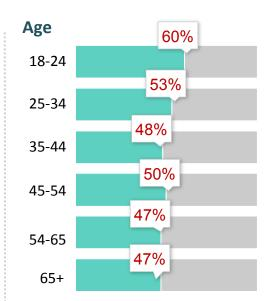


Who Agrees that it is likely that we will have another General Election this year

(Base: All Adults 18+)

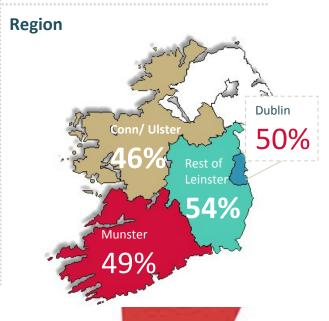






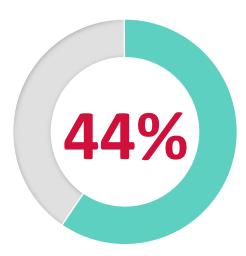
# ABC1: 48% C2DE: 55%

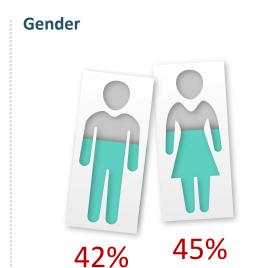


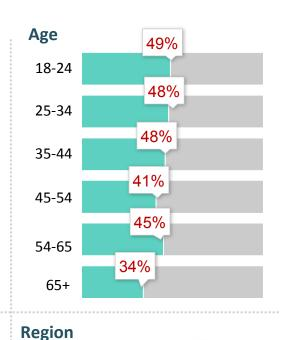


# Who would be more likely to support Fine Gael with a new leader









## **Social Class**

ABC1: 48%



C2DE: **38%** 



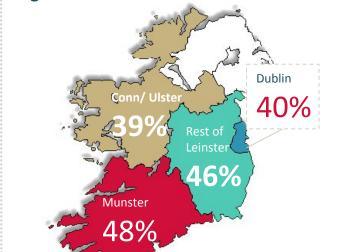






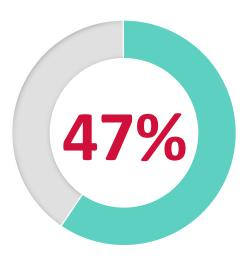
Independents 37%

Undecideds 39%

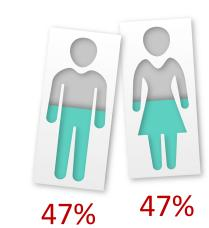


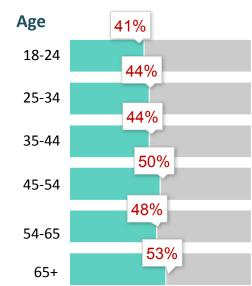
Who agrees that the country is currently being run by Fianna Fail, even if they are not in Government











### **Social Class**

ABC1: 43%



C2DE: **51%** 



# **Party Support**

INE GAEL 41%



**43**%



**55%** 



52%

Independents

48%

Undecideds

42%

# Region

